

Race 1

 POSTED

 at 15 h 41 m

Result List

result declared final subject to notice of intension to appeal stewards decision no. 16 by car 46

Final Classification

STEWARDS

LOG NR 63

05 May 2024 11:00:00

Stewards / Race Management

STEWARD	Luis Roby
STEWARD	Yves Bacquelaïne
STEWARD	Richard Norbury
RACE DIRECTOR	Alain Adam
CLERK OF THE COURSE	Simon Gnana Pragasam
TECHNICAL DELEGATE	Alain Marquet
CHIEF TIMEKEEPER	Steffen Ruhl

Weather Start/Finish

AIR	16.2°C
TRACK	27.8°C
CONDITIONS	Dry
PRESSURE	991 hPa
AIR	17.1°C
TRACK	31.1°C
CONDITIONS	Dry
PRESSURE	991 hPa

Track Information

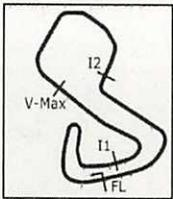
GREEN FLAG	10:58:25
CHEQUERED FLAG	11:58:34
SAFETY CAR PHASE	2
FULL COURSE YELLOW PHASE	2
TRACK NAME	Brands Hatch
TRACK LENGTH	3916m
TURN COUNT	9
TOTAL DISTANCE	152.72km
FASTEST LAP:	#99. FEL - 1:23.807

STARTED: 24 CLASSIFIED: 23 NOT CLASSIFIED: 1 DISQUALIFIED: 0

Nr. Drivers	Team	Laps	Total Time	Gap	Kph	Lap	Time	Kph
Cl. Car	Entrant							
1 32 D.Vanthoor/C.Weerts PRO BMW M4 GT3	Team WRT Team WRT	39	1:00:09.658		152.2	21	1:24.083	167.6
2 14 B.Green/K.Lappalainen PRO Ferrari 296 GT3	Emil Frey Racing Emil Frey Racing	39	1:00:10.291	0.633	152.1	21	1:24.134	167.5
3 48 M.Engel/L.Auer PRO Mercedes-AMG GT3 EVO	Winward Racing Team MANN-FILTER Winward Racing	39	1:00:10.866	1.208	152.2	35	1:24.426	166.9
4 159 T.Gamble/B.Goethe PRO McLaren 720S GT3 EVO	Garage 59 Garage 59 Group	39	1:00:12.361	2.703	152.3	21	1:24.738	166.3
5 10 A.Panis/C.Gazeau Silver Mercedes-AMG GT3 EVO	Boutsen VDS Boutsen VDS	39	1:00:14.278	4.620	152.1	23	1:24.955	165.9
6 6 M.Hofer/L.Engstler GOLD Audi R8 LMS GT3 EVO II	LIQUI MOLY Team Engstler by OneGroup LIQUI MOLY Team Engstler	39	1:00:15.042	5.384	152.1	24	1:24.979	165.8
7 30 C.Williams/S.de Haan Silver BMW M4 GT3	Team WRT Team WRT	39	1:00:15.525	5.867	152.1	24	1:25.275	165.3
8 111 L.Legeret/S.Gachet GOLD Audi R8 LMS GT3 EVO II	CSA Racing Arthur Rougier	39	1:00:16.033	6.375	152.0	22	1:25.092	165.6
9 71 T.Fleming/E.Donno Silver Ferrari 296 GT3	AF Corse AF Corse	39	1:00:16.396	6.738	152.1	20	1:24.974	165.9
10 99 A.Aka/R.Feller PRO Audi R8 LMS GT3 EVO II	Tresor Attempto Racing Attempto Racing	39	1:00:16.500	6.842	152.2	24	1:23.807	168.2
11 69 G.Altoe/T.Vermeulen PRO Ferrari 296 GT3	Emil Frey Racing Emil Frey Racing	39	1:00:16.741	7.083	152.1	23	1:24.723	166.3
12 52 S.Hudspeth/J.Machiels Silver Ferrari 296 GT3	AF Corse AF Corse	39	1:00:17.196	7.538	152.1	25	1:24.731	166.3
13 25 P.Evrard/G.Magnus GOLD Audi R8 LMS GT3 EVO II	Sainteloc Racing Sainteloc Racing	39	1:00:17.666	8.008	152.1	22	1:24.672	166.4
14 96 P.Niederhauser/S.Müller PRO Porsche 911 GT3 R (992)	Rutronik Racing Rutronik Racing	39	1:00:18.028	8.370	152.5	24	1:24.701	166.4
15 46 V.Rossi/M.Martin PRO BMW M4 GT3	Team WRT Team WRT	39	1:00:18.133	8.475	152.2	26	1:24.710	166.4
16 26 I.Klymenko/H.Cook Silver Audi R8 LMS GT3 EVO II	Sainteloc Racing Sainteloc Racing	39	1:00:18.719	9.061	152.0	23	1:24.758	166.3
17 88 C.Haase/L.Ferrari PRO Audi R8 LMS GT3 EVO II	Tresor Attempto Racing Attempto Racing	39	1:00:19.731	10.073	151.8	20	1:24.498	166.8
18 57 R.Barr/M.Gustavsen Silver Mercedes-AMG GT3 EVO	Winward Racing Winward Racing	39	1:00:23.294	13.636	152.1	21	1:25.354	165.1
19 90 A.Sims/E.Perez Companc PRO Mercedes-AMG GT3 EVO	Madpanda Motorsport Madpanda Motorsport SL	39	1:00:24.722	15.064	152.2	24	1:24.891	166.0
20 12 D.Rappange/C.Clark Silver Aston Martin Vantage AMR GT3 EVO	Comtoy Racing Comtoy Racing	39	1:00:24.967	15.309	152.1	23	1:24.623	166.5
21 51 C.Eastwood/S.Yoluc GOLD Ferrari 296 GT3	Racing Team Turkey AF Corse	39	1:00:26.714	17.056	152.0	8	1:25.356	165.1

ver: 2.0

Page 1/ 2 printed: 5.5.2024 14:28



Result List

Final Classification

05 May 2024 11:00:00

Brands Hatch, Length: 3916m

STEWARDS
LOG NR 63/a

Nr. Drivers	Team	Laps	Total Time	Gap	Kph	Lap	Time	Kph
Cl. Car	Entrant							
22 18 M.Paverud Silver Lamborghini Huracan GT3 EVO 2	Eurodent GSM Team GSM Tech Department	38	1:00:21.279	1 LAP	148.0	22	1:25.714	164.4
23 21 J.Jakes/M.Lismont GOLD Aston Martin Vantage AMR GT3 EVO	Comtoy Racing Comtoy Racing	33	51:04.924	6LAPS	152.0	32	1:25.779	164.3
Not classified								
7 M.Drudi/N.Baert PRO Aston Martin Vantage AMR GT3 EVO	Comtoy Racing Comtoy Racing	25	36:25.728	14LAPS	161.4	23	1:24.673	166.4
Did not start								
9 M.Götz/J.Gounon PRO Mercedes-AMG GT3 EVO	Boutsen VDS Boutsen VDS							

Fastest lap of the race. Car 99 driver Ricardo Feller on lap 24. Time 1:23.807, average speed 168.2 km/h.

5 s TIME PENALTY TO CAR 69 ADDED AT THE END OF THE RACE FOR CAUSING A COLLISION

CAR 51 TIME PENALTY 10 s TRACK LIMITS

CAR 57 PITSTOP PENALTY 5 s TRACK LIMITS

Following stewards decision no. 14 time penalty of 10 seconds for car no. 90

Following stewards decision no. 15 time penalty of 5 seconds for car no. 99

Following stewards decision no. 16 time penalty of 5 seconds for car no. 46

Following stewards decision no. 17 time penalty of 5 seconds for car no. 12

Following stewards decision no. 23 cancelation of stewards decision no. 15

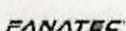
Steward: Luis Roby

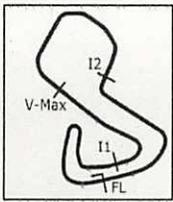
Steward: Yves Bacquelaine

Steward: Richard Norbury

ver: 2.0

Page 2/ 2 printed: 5.5.2024 14:28





Class Result List

result declared final subject to notice of intension to appeal stewards decision no. 16 by car 46

Final Classification

05 May 2024 11:00:00

STEWARDS LOG NR 63/b

Stewards / Race Management

Table listing Stewards and Race Management roles: STEWARD (Luis Roby, Yves Bacquelaine, Richard Norbury), RACE DIRECTOR (Alain Adam), CLERK OF THE COURSE (Simon Gnana Pragasam), TECHNICAL DELEGATE (Alain Marquet), CHIEF TIMEKEEPER (Steffen Ruhl)

Weather Start/Finish

Table listing weather conditions: AIR 16.2°C, TRACK 27.8°C, CONDITIONS Dry, PRESSURE 991 hPa, AIR 17.1°C, TRACK 31.1°C, CONDITIONS Dry, PRESSURE 991 hPa

Track Information

Table listing track information: GREEN FLAG (10:58:25), CHEQUERED FLAG (11:58:34), SAFETY CAR PHASE (2), FULL COURSE YELLOW PHASE (2), TRACK NAME (Brands Hatch), TRACK LENGTH (3916m), TURN COUNT (9), TOTAL DISTANCE (152.72km), FASTEST LAP: #99. FEL - 1:23.807

STARTED: 24 CLASSIFIED: 23 NOT CLASSIFIED: 1 DISQUALIFIED: 0

Table with columns: Nr. Drivers, Car, Team, Entrant, Laps, Total Time, Gap, Kph, Lap, Time, Kph

CLASS: Gold Cup

Started: 5 Classified: 5 Not Classified: 0

Table listing Gold Cup race results for cars 1-5, including driver names, teams, laps, and times.

Fastest lap of the class. Car 25 driver Gilles Magnus on lap 22. Time 1:24.672, average speed 166.4 km/h.

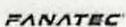
CLASS: Pro Cup

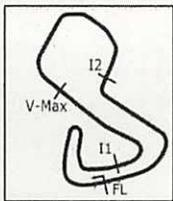
Started: 11 Classified: 10 Not Classified: 1

Table listing Pro Cup race results for cars 1-10, including driver names, teams, laps, and times.

Not classified

Table listing not classified driver: 7 M. Drudi/N. Baert, Comtoy Racing, 25 laps, 36:25.728, 14LAPS, 161.4, 23, 1:24.673, 166.4





Class Result List

Final Classification

05 May 2024 11:00:00

Brands Hatch Length: 3916m

STEWARDS LOG NR 63/c

Nr. Drivers	Team	Laps	Total Time	Gap	Kph	Lap	Time	Kph
Car	Entrant							

Did not start

g M.Götz/J.Gounon	Boutsen VDS
Mercedes-AMG GT3 EVO	Boutsen VDS

Fastest lap of the class. Car 99 driver Ricardo Feller on lap 24. Time 1:23.807, average speed 168.2 km/h.

CLASS: Silver Cup

Started: 8 Classified: 8 Not Classified: 0

1	10 A.Panis/C.Gazeau	Boutsen VDS	39	1:00:14.278		152.1	23	1:24.955	165.9
	Mercedes-AMG GT3 EVO	Boutsen VDS							
2	30 C.Williams/S.de Haan	Team WRT	39	1:00:15.525	1.247	152.1	24	1:25.275	165.3
	BMW M4 GT3	Team WRT							
3	71 T.Fleming/E.Donno	AF Corse	39	1:00:16.396	2.118	152.1	20	1:24.974	165.9
	Ferrari 296 GT3	AF Corse							
4	52 S.Hudspeth/J.Machiels	AF Corse	39	1:00:17.196	2.918	152.1	25	1:24.731	166.3
	Ferrari 296 GT3	AF Corse							
5	26 I.Klymenko/H.Cook	Sainteloc Racing	39	1:00:18.719	4.441	152.0	23	1:24.758	166.3
	Audi R8 LMS GT3 EVO II	Sainteloc Racing							
6	57 R.Barr/M.Gustavsen	Winward Racing	39	1:00:23.294	9.016	152.1	21	1:25.354	165.1
	Mercedes-AMG GT3 EVO	Winward Racing							
7	12 D.Rappange/C.Clark	Comtoy Racing	39	1:00:24.967	10.689	152.1	23	1:24.623	166.5
	Aston Martin Vantage AMR GT3 EVO	Comtoy Racing							
8	18 M.Paverud	Eurodent GSM Team	38	1:00:21.279	1 LAP	148.0	22	1:25.714	164.4
	Lamborghini Huracan GT3 EVO 2	GSM Tech Department							

Fastest lap of the class. Car 12 driver Charles Clark on lap 23. Time 1:24.623, average speed 166.5 km/h.

5 s TIME PENALTY TO CAR 69 ADDED AT THE END OF THE RACE FOR CAUSING A COLLISION

CAR 51 TIME PENALTY 10 s TRACK LIMITS

CAR 57 PITSTOP PENALTY 5 s TRACK LIMITS

Following stewards decision no. 14 time penalty of 10 seconds for car no. 90

Following stewards decision no. 15 time penalty of 5 seconds for car no. 99

Following stewards decision no. 16 time penalty of 5 seconds for car no. 46

Following stewards decision no. 17 time penalty of 5 seconds for car no. 12

Following stewards decision no. 23 cancelation of stewards decision no. 15

result declared final subject to notice of intension to appeal stewards decision no. 16 by car 46

Steward: Luis Roby	Steward: Yves Bacquelaîne	Steward: Richard Norbury
--------------------	---------------------------	--------------------------

ver: 2.0

Page 2/ 2 printed: 5.5.2024 14:32

