



<u>Cls</u>	<u>N°</u>	Entrant/Team	Nat	Driver 1	Nat	Driver 2	Nat	Vehicle	Cat	<u>Cls</u>	<u>Laps</u>	Best	<u>Time</u>	<u>Gap</u>	Interval	Km/h
1	77	Lechner Racing		Al Faisal Al Zubair	NWO	Andy Soucek	s:	Porsche 911 GT3-R II 2019	PRO	1	25	17	1:29.099			174.4
2	15	Twin Busch by Equipe Vitesse	į	Mario Hirsch	DEU	Dominik Schraml	DEC	Mercedes AMG GT3 - 2020	PROAM	1	28	8	1:29.255	0.156	0.156	174.1
3	22	Balfe Motorsport		Shaun Balfe		Adam Carroll		Audi R8 GT3 LMS 2019	PROAM	2	33	9	1:29.391	0.292	0.136	173.8
4	777	Olimp Racing		Marcin Jedlinski	d d	Karol Basz	d l	Mercedes AMG GT3 - 2020	PROAM	3	29	10	1:29.639	0.540	0.248	173.4
5	72	Inception Racing		Nick Moss		Joe Osborne	COR	McLaren 720 S GT3	PROAM	4	34	5	1:29.699	0.600	0.060	173.2
6	63	Vincenzo Sospiri Racing	1	Michele Beretta	≦.	Frederik Schandorff	DX DX	Lamborghini Huracan GT3 EVO	PRO	2	30	25	1:29.875	0.776	0.176	172.9
7	69	TF Sport		§ Sam De Haan	<b>H</b>	Charlie Eastwood	르	Aston Martin GT3 AMR MY2019	PRO	3	28	22	1:29.970	0.871	0.095	172.7
8	17	HP Racing International	ġ	Gerhard Tweraser	AUT	Jan Seyffert	BE	Lamborghini Huracan GT3 EVO	PROAM	5	34	9	1:30.063	0.964	0.093	172.5
9	5	Olimp Racing	- S	Stanislaw Jedlinski	Po	Krystian Korzeniowski	PO.	Audi R8 GT3 LMS 2018	AM	1	34	32	1:30.155	1.056	0.092	172.4
10	47	AKM Motorsport	<b>*</b>	Florian Scholze	DEU	Nico Bastian	DEC	Mercedes AMG GT3 - 2020	PROAM	6	30	8	1:30.400	1.301	0.245	171.9
11	11	Reno Racing		Jens Reno Moller	DN N	Marcus Paverud	Б М	Honda NSX GT3 Evo	PROAM	7	34	15	1:30.530	1.431	0.130	171.7
12	19	Vincenzo Sospiri Racing	i i	Baptiste Moulin	E E	Yuki Nemoto	<u>ا</u>	Lamborghini Huracan GT3 EVO	PRO	4	27	8	1:30.612	1.513	0.082	171.5
13	7	Inception Racing		Brendan Iribe	asu asu	Ollie Millroy		McLaren 720 S GT3	PROAM	8	32	27	1:30.651	1.552	0.039	171.4

## \* PENALTIES

Stewards:	Race Director:	Timekeeper: Luis Angel García Nuñez JOB/I-0020-ESP
Published at:		25.5 °C Humidity: 37 % Track Status: DRY
AR 19 TIME 1:32.496 DELETED TRACK LIMITS AT T 9		
AR 47 TIME 1:30.455 DELETED TRACK LIMITS AT T 1		
AR 11 TIME 1:30.804 DELETED TRACK LIMITS AT T 9		
AR 47 TIME 1:30.447 DELETED TRACK LIMITS AT T 9		
AR 7 TIME 1:30.759 DELETED TRACK LIMITS AT T 9		
AR 63 TIME 1:30.466 DELETED TRACK LIMITS AT T 9		
AR 77 TIME 1:29.471 DELETED TRACK LIMITS AT T 9		
AR 17 TIME 1:30.570 DELETED TRACK LIMITS AT T 9		
AR 7 TIME 1:31.266 DELETED TRACK LIMITS AT T 9		
AR 11 TIME 1:36.053 DELETED TRACK LIMITS AT T 1		
AR 22 TIME 1:29.541 DELETED TRACK LIMITS AT T 9		
AR 11 TIME 1:30.521 DELETED TRACK LIMITS AT T 9		
AR 11 TIME 1:32.157 DELETED TRACK LIMITS AT T 1		
AR 77 TIME 1:30.925 DELETED TRACK LIMITS AT T 9		
AR 69 TIME 1:30.726 DELETED TRACK LIMITS AT T 9		
AR 72 TIME 1:29.772 DELETED TRACK LIMITS AT T 9		
AR 5 TIME 1:38.071 DELETED TRACK LIMITS AT T 9		
AR 22 TIME 1:31.124 DELETED TRACK LIMITS AT T 1		
AR 63 TIME 1:31.041 DELETED TRACK LIMITS AT T 1		

















CTO[2]EN

CAR 7 TIME 1:31.346 DELETED TRACK LIMITS AT T 1
CAR 5 TIME 1:36.011 DELETED TRACK LIMITS AT T 1
CAR 72 TIME 1:31.068 DELETED TRACK LIMITS AT T 9
CAR 17 TIME 1:32.172 DELETED TRACK LIMITS AT T 9
CAR 63 AND 11 UNDER INVESTIGATION
CAR 63 TIME 1:30.215 DELETED TRACK LIMITS AT T 9
CAR 7 TIME 1:31.179 DELETED TRACK LIMITS AT T 9
CAR 72 TIME 3:33.575 DELETED TRACK LIMITS AT T 9
CAR 7 TIME 1:31.048 DELETED TRACK LIMITS AT T 9
CAR 11 TIME 2:44.968 DELETED TRACK LIMITS AT T 9
CAR 7 TIME 1:31.001 DELETED TRACK LIMITS AT T 9
CAR 19 TIME 1:31.563 DELETED TRACK LIMITS AT T 9
CAR 7 TIME 1:30.981 DELETED TRACK LIMITS AT T 9
CAR 72 TIME 1:31.180 DELETED TRACK LIMITS AT T 9
CAR 19 TIME 1:30.982 DELETED TRACK LIMITS AT T 9
CAR 19 TIME 1:30.877 DELETED TRACK LIMITS AT T 9
CAR 777 TIME 1:32.510 DELETED TRACK LIMITS AT T 1
CAR 47 TIME 1:30.954 DELETED TRACK LIMITS AT T 9
CAR 19 TIME 2:38.457 DELETED TRACK LIMITS AT T 9
CAR 17 TIME 3:29.522 DELETED TRACK LIMITS AT T 9
CAR 63 TIME 1:30.324 DELETED TRACK LIMITS AT T 9
CAR 47 TIME 4:36.040 DELETED TRACK LIMITS AT T 9
CAR 17 TIME 1:31.958 DELETED TRACK LIMITS AT T 9
CAR 47 TIME 1:31.626 DELETED TRACK LIMITS AT T 9
CAR 7 TIME 1:30.561 DELETED TRACK LIMITS AT T 9
CAR 7 TIME 1:30.574 DELETED TRACK LIMITS AT T 9
CAR 63 TIME 1:30.367 DELETED TRACK LIMITS AT T 9
CAR 7 TIME 1:30.572 DELETED TRACK LIMITS AT T 9
CAR 11 TIME 1:32.157 DELETED TRACK LIMITS AT T 1
CAR 77 TIME 1:30.925 DELETED TRACK LIMITS AT T 9
CAR 69 TIME 1:30.726 DELETED TRACK LIMITS AT T 9
CAR 72 TIME 1:29.772 DELETED TRACK LIMITS AT T 9
CAR 5 TIME 1:38.071 DELETED TRACK LIMITS AT T 9
CAR 22 TIME 1:31.124 DELETED TRACK LIMITS AT T 1
CAR 63 TIME 1:31.041 DELETED TRACK LIMITS AT T 1

Published at:			Track Temp: 39.1 °C	Air Temp: 2	25.5 °C Humidity: 3	37 % Track Status: DRY
Stewards:		Rac	e Director:		Timekeeper:	Luis Angel García Nuñez JOB/I-0020-ESP
CTSI-QLIT	MICHELIN	Panta Racing Fuel		DAMIC	Rel Federación Española de l'Automovilismo	INTERACIONAL STERACIONAL STERACIONAL STERACIONAL



Red Bull Ring International GT Open

Free Practice - 2



Red Bull Ring 4.318 m. Provisional Results
CAR 19 TIME 1:31.053 DELETED TRACK LIMITS AT T 9
CAR 11 TIME 1:30.521 DELETED TRACK LIMITS AT T 9
CAR 63 AND 11 UNDER INVESTIGATION
CAR 17 TIME 1:32.172 DELETED TRACK LIMITS AT T 9
CAR 72 TIME 1:31.068 DELETED TRACK LIMITS AT T 9
CAR 5 TIME 1:36.011 DELETED TRACK LIMITS AT T 1
CAR 7 TIME 1:31.346 DELETED TRACK LIMITS AT T 1
CAR 19 TIME 1:32.496 DELETED TRACK LIMITS AT T 9
CAR 47 TIME 1:30.455 DELETED TRACK LIMITS AT T 1
CAR 11 TIME 1:30.804 DELETED TRACK LIMITS AT T 9
CAR 47 TIME 1:30.447 DELETED TRACK LIMITS AT T 9
CAR 7 TIME 1:30.759 DELETED TRACK LIMITS AT T 9
CAR 63 TIME 1:30.466 DELETED TRACK LIMITS AT T 9
CAR 77 TIME 1:29.471 DELETED TRACK LIMITS AT T 9
CAR 17 TIME 1:30.570 DELETED TRACK LIMITS AT T 9
CAR 7 TIME 1:31.266 DELETED TRACK LIMITS AT T 9
CAR 11 TIME 1:36.053 DELETED TRACK LIMITS AT T 1
CAR 22 TIME 1:29.541 DELETED TRACK LIMITS AT T 9
CAR 63 TIME 1:30.215 DELETED TRACK LIMITS AT T 9
CAR 72 TIME 3:33.575 DELETED TRACK LIMITS AT T 9
CAR 7 TIME 1:31.179 DELETED TRACK LIMITS AT T 9
CAR 72 TIME 1:31.180 DELETED TRACK LIMITS AT T 9
CAR 7 TIME 1:30.981 DELETED TRACK LIMITS AT T 9
CAR 19 TIME 1:31.563 DELETED TRACK LIMITS AT T 9
CAR 7 TIME 1:31.001 DELETED TRACK LIMITS AT T 9
CAR 11 TIME 2:44.968 DELETED TRACK LIMITS AT T 9
CAR 7 TIME 1:31.048 DELETED TRACK LIMITS AT T 9
CAR 7 TIME 1:30.572 DELETED TRACK LIMITS AT T 9
CAR 63 TIME 1:30.367 DELETED TRACK LIMITS AT T 9
CAR 7 TIME 1:30.574 DELETED TRACK LIMITS AT T 9
CAR 7 TIME 1:30.561 DELETED TRACK LIMITS AT T 9
CAR 47 TIME 1:31.626 DELETED TRACK LIMITS AT T 9
CAR 17 TIME 1:31.958 DELETED TRACK LIMITS AT T 9
CAR 47 TIME 4:36.040 DELETED TRACK LIMITS AT T 9
CAR 63 TIME 1:30.324 DELETED TRACK LIMITS AT T 9

Published at:			Track Temp: 39.1 °C	Air Temp: 25.5	5 °C Humidity: 37	7% Track Status: DRY
Stewards:		R	Race Director:		Timekeeper:	Luis Angel García Nuñez JOB/I-0020-ESP
GTSI2012	 MICHELIN	Panta MEMER OF HOL GROUP RACING FUEL		DAMIC	Rel Federación Espatola de Automovilismo	





Red Bull Ring 4.318 m CAR 17 TIME 3:29.522 DELETED TRACK LIMITS AT T 9 CAR 19 TIME 2:38.457 DELETED TRACK LIMITS AT T 9 CAR 47 TIME 1:30.954 DELETED TRACK LIMITS AT T 9 CAR 777 TIME 1:32.510 DELETED TRACK LIMITS AT T 1 CAR 19 TIME 1:30.877 DELETED TRACK LIMITS AT T 9 CAR 19 TIME 1:30.982 DELETED TRACK LIMITS AT T 9

Published at:				Track Temp: 39.1 °C	Air Temp: 25.5	°C Humidity: 37 9	% Track Status: DRY
Stewards:			Race	Director:		Timekeeper:	Luis Angel García Nuñez JOB/I-0020-ESP
GTSI2OLIT ORGANIZACION	<b>Efono</b>	MICHELIN			DAMTC	Reil Forescion Espatola de Automovilismo	INTERNATIONAL SECURE VICTORIA

Ref In Fr

Red Bull Ring

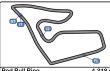
Red Bull Ring International GT Open

Free Practice - 2

Provisional Results by Category



<u>Cls</u>	<u>N°</u>	Entrant/Team	<u>Nat</u>	Driver 1	Nat	Driver 2	<u>Nat</u>	Vehicle	<u>Cat</u>	<u>Cls</u>	<u>Laps</u>	<u>Best</u>	Time	<u>Gap</u>	Interval	<u>Km/h</u>
		PRO														
1	77	Lechner Racing		Al Faisal Al Zubair	NWO	Andy Soucek	<b>6</b> 3	Porsche 911 GT3-R II 2019	PRO	1	25	17	1:29.099			174.4
2	63	Vincenzo Sospiri Racing	Ē	Michele Beretta	E	Frederik Schandorff		Lamborghini Huracan GT3 EVO	PRO	2	30	25	1:29.875	0.776	0.776	172.9
3	69	TF Sport		🗄 Sam De Haan	BR CONTRACTOR	Charlie Eastwood	ā	Aston Martin GT3 AMR MY2019	PRO	3	28	22	1:29.970	0.871	0.095	172.7
4	19	Vincenzo Sospiri Racing	N.	Baptiste Moulin	BE B	Yuki Nemoto	•	Lamborghini Huracan GT3 EVO	PRO	4	27	8	1:30.612	1.513	0.642	171.5
		PROAM														
1	15	Twin Busch by Equipe Vitesse	į	Mario Hirsch	DEU	Dominik Schraml	į	Mercedes AMG GT3 - 2020	PROAM	1	28	8	1:29.255			174.1
2	22	Balfe Motorsport		Shaun Balfe		Adam Carroll		Audi R8 GT3 LMS 2019	PROAM	2	33	9	1:29.391	0.136	0.136	173.8
3	777	Olimp Racing	S	Marcin Jedlinski	Do la companya de la comp	Karol Basz	3	Mercedes AMG GT3 - 2020	PROAM	3	29	10	1:29.639	0.384	0.248	173.4
4	72	Inception Racing		Nick Moss		Joe Osborne		McLaren 720 S GT3	PROAM	4	34	5	1:29.699	0.444	0.060	173.2
5	17	HP Racing International	į	Gerhard Tweraser	The second	Jan Seyffert	ē	Lamborghini Huracan GT3 EVO	PROAM	5	34	9	1:30.063	0.808	0.364	172.5
6	47	AKM Motorsport	<b>4</b>	Florian Scholze	DEO	Nico Bastian	ĝ	Mercedes AMG GT3 - 2020	PROAM	6	30	8	1:30.400	1.145	0.337	171.9
7	11	Reno Racing		Jens Reno Moller	ž	Marcus Paverud		Honda NSX GT3 Evo	PROAM	7	34	15	1:30.530	1.275	0.130	171.7
8	7	Inception Racing		Brendan Iribe	nsa	Ollie Millroy		McLaren 720 S GT3	PROAM	8	32	27	1:30.651	1.396	0.121	171.4
		АМ														
1	5	Olimp Racing	ŝ	Stanislaw Jedlinski	N N	Krystian Korzeniowski	ŝ	Audi R8 GT3 LMS 2018	AM	1	34	32	1:30.155			172.4
* PEN	ALTIE	S														
CAR	CAR 19 TIME 1:31.053 DELETED TRACK LIMITS AT T 9															
CAR	63 TIM	E 1:31.041 DELETED TRAC	K LIMIT	IS AT T 1												
CAR	22 TIM	E 1:31.124 DELETED TRAC	K LIMIT	IS AT T 1												
CAR	5 TIME	1:38.071 DELETED TRACK		SATT9												
CAR	72 TIM	E 1:29.772 DELETED TRAC	K LIMIT	IS AT T 9												
CAR	69 TIM	E 1:30.726 DELETED TRAC	K LIMIT	IS AT T 9												
CAR	77 TIM	IE 1:30.925 DELETED TRAC	K LIMIT	IS AT T 9												
CAR	11 TIM	E 1:32.157 DELETED TRAC	K LIMIT	IS AT T 1												
CAR	11 TIM	E 1:30.521 DELETED TRAC	K LIMIT	IS AT T 9												
CAR	22 TIM	E 1:29.541 DELETED TRAC	K LIMIT	IS AT T 9												
CAR	11 TIM	E 1:36.053 DELETED TRAC	K LIMIT	IS AT T 1												
CAR	7 TIME	1:31.266 DELETED TRACK	LIMITS	S AT T 9												
CAR	17 TIM	E 1:30.570 DELETED TRAC	K LIMIT	IS AT T 9												
CAR	77 TIM	E 1:29.471 DELETED TRAC	K LIMIT	IS AT T 9												
CAR	63 TIM	E 1:30.466 DELETED TRAC	K LIMIT	IS AT T 9												
Pub	lishe	d at:						Track Temp: <b>39.1 °C</b> Air T	Гemp:	25.5 °	°C Hi	umidity:	<b>37 %</b> Tr	ack Statu	is: DR	Y
Ste	ward	ls:						Race Director:			Timek	eeper	Luis	Angel Ga	rcía Nuñez	:
													e v	JOB/I-00	20-ESP	
GI	CRCA	CLIT INIZACION		<b>Crono</b>	міс	HELIN			MTC	_	Real Federación E	pahola			021 LATIONAL REES	
							-				de Automovilie	mo				



Red Bull Ring International GT Open

Free Practice - 2

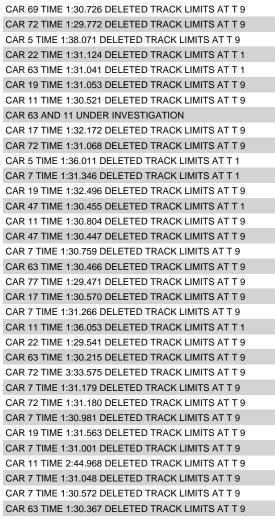


Brevisional Deputto by Cotogony
Red Bull Ring 4.318 m. Provisional Results by Category
CAR 7 TIME 1:30.759 DELETED TRACK LIMITS AT T 9
CAR 47 TIME 1:30.447 DELETED TRACK LIMITS AT T 9
CAR 11 TIME 1:30.804 DELETED TRACK LIMITS AT T 9
CAR 47 TIME 1:30.455 DELETED TRACK LIMITS AT T 1
CAR 19 TIME 1:32.496 DELETED TRACK LIMITS AT T 9
CAR 7 TIME 1:31.346 DELETED TRACK LIMITS AT T 1
CAR 5 TIME 1:36.011 DELETED TRACK LIMITS AT T 1
CAR 72 TIME 1:31.068 DELETED TRACK LIMITS AT T 9
CAR 17 TIME 1:32.172 DELETED TRACK LIMITS AT T 9
CAR 63 AND 11 UNDER INVESTIGATION
CAR 63 TIME 1:30.215 DELETED TRACK LIMITS AT T 9
CAR 7 TIME 1:31.179 DELETED TRACK LIMITS AT T 9
CAR 72 TIME 3:33.575 DELETED TRACK LIMITS AT T 9
CAR 7 TIME 1:31.048 DELETED TRACK LIMITS AT T 9
CAR 11 TIME 2:44.968 DELETED TRACK LIMITS AT T 9
CAR 7 TIME 1:31.001 DELETED TRACK LIMITS AT T 9
CAR 19 TIME 1:31.563 DELETED TRACK LIMITS AT T 9
CAR 7 TIME 1:30.981 DELETED TRACK LIMITS AT T 9
CAR 72 TIME 1:31.180 DELETED TRACK LIMITS AT T 9
CAR 19 TIME 1:30.982 DELETED TRACK LIMITS AT T 9
CAR 19 TIME 1:30.877 DELETED TRACK LIMITS AT T 9
CAR 777 TIME 1:32.510 DELETED TRACK LIMITS AT T 1
CAR 47 TIME 1:30.954 DELETED TRACK LIMITS AT T 9
CAR 19 TIME 2:38.457 DELETED TRACK LIMITS AT T 9
CAR 17 TIME 3:29.522 DELETED TRACK LIMITS AT T 9
CAR 63 TIME 1:30.324 DELETED TRACK LIMITS AT T 9
CAR 47 TIME 4:36.040 DELETED TRACK LIMITS AT T 9
CAR 17 TIME 1:31.958 DELETED TRACK LIMITS AT T 9
CAR 47 TIME 1:31.626 DELETED TRACK LIMITS AT T 9
CAR 7 TIME 1:30.561 DELETED TRACK LIMITS AT T 9
CAR 7 TIME 1:30.574 DELETED TRACK LIMITS AT T 9
CAR 63 TIME 1:30.367 DELETED TRACK LIMITS AT T 9
CAR 7 TIME 1:30.572 DELETED TRACK LIMITS AT T 9
CAR 11 TIME 1:32.157 DELETED TRACK LIMITS AT T 1
CAR 77 TIME 1:30.925 DELETED TRACK LIMITS AT T 9

Published at:			Track Temp: 39.1 °C	Air Temp: 25.	5 °C Humidity:	37 % Track Status: DRY
Stewards:		Ra	ace Director:		Timekeeper:	Luis Angel García Nuñez
						JOB/I-0020-ESP
GTSI2OLIT OREARIZACION	 MICHELIN	Panta RACING FUEL		DAMIC	Real Federación Española	INTERNATIONAL SALIDONAL SALIDONAL VICIDIZIO



Provisional Results by Category





CAR 69 TIME 1:30.726 DELETED TRACK LIMITS AT T 9
CAR 72 TIME 1:29.772 DELETED TRACK LIMITS AT T 9
CAR 5 TIME 1:38.071 DELETED TRACK LIMITS AT T 9
CAR 22 TIME 1:31.124 DELETED TRACK LIMITS AT T 1
CAR 63 TIME 1:31.041 DELETED TRACK LIMITS AT T 1
CAR 19 TIME 1:31.053 DELETED TRACK LIMITS AT T 9
CAR 11 TIME 1:30.521 DELETED TRACK LIMITS AT T 9
CAR 63 AND 11 UNDER INVESTIGATION
CAR 17 TIME 1:32.172 DELETED TRACK LIMITS AT T 9
CAR 72 TIME 1:31.068 DELETED TRACK LIMITS AT T 9
CAR 5 TIME 1:36.011 DELETED TRACK LIMITS AT T 1
CAR 7 TIME 1:31.346 DELETED TRACK LIMITS AT T 1
CAR 19 TIME 1:32.496 DELETED TRACK LIMITS AT T 9
CAR 47 TIME 1:30.455 DELETED TRACK LIMITS AT T 1
CAR 11 TIME 1:30.804 DELETED TRACK LIMITS AT T 9
CAR 47 TIME 1:30.447 DELETED TRACK LIMITS AT T 9
CAR 7 TIME 1:30.759 DELETED TRACK LIMITS AT T 9
CAR 63 TIME 1:30.466 DELETED TRACK LIMITS AT T 9
CAR 77 TIME 1:29.471 DELETED TRACK LIMITS AT T 9
CAR 17 TIME 1:30.570 DELETED TRACK LIMITS AT T 9
CAR 7 TIME 1:31.266 DELETED TRACK LIMITS AT T 9
CAR 11 TIME 1:36.053 DELETED TRACK LIMITS AT T 1
CAR 22 TIME 1:29.541 DELETED TRACK LIMITS AT T 9
CAR 63 TIME 1:30.215 DELETED TRACK LIMITS AT T 9
CAR 72 TIME 3:33.575 DELETED TRACK LIMITS AT T 9
CAR 7 TIME 1:31.179 DELETED TRACK LIMITS AT T 9
CAR 72 TIME 1:31.180 DELETED TRACK LIMITS AT T 9
CAR 7 TIME 1:30.981 DELETED TRACK LIMITS AT T 9
CAR 19 TIME 1:31.563 DELETED TRACK LIMITS AT T 9
CAR 7 TIME 1:31.001 DELETED TRACK LIMITS AT T 9
CAR 11 TIME 2:44.968 DELETED TRACK LIMITS AT T 9
CAR 7 TIME 1:31.048 DELETED TRACK LIMITS AT T 9
CAR 7 TIME 1:30.572 DELETED TRACK LIMITS AT T 9
CAR 63 TIME 1:30.367 DELETED TRACK LIMITS AT T 9
CAR 7 TIME 1:30.574 DELETED TRACK LIMITS AT T 9

Published at:			Track Temp: 39.1 °C	Air Temp: 25.5	5 °C Humidity: 37	7 % Track Status: DRY
Stewards:		Race	e Director:		Timekeeper:	Luis Angel García Nuñez JOB/I-0020-ESP
GTSI2012	 MICHELIN			DAMIC	Rei Federación Española de Automolismo	INTERNATIONAL MULTINAL MULTINAL MULTINAL



Red Bull Ring International GT Open

Free Practice - 2



Ring 4.318 m. Provisional Results by Category	
7 TIME 1:30.561 DELETED TRACK LIMITS AT T 9	
47 TIME 1:31.626 DELETED TRACK LIMITS AT T 9	
17 TIME 1:31.958 DELETED TRACK LIMITS AT T 9	
47 TIME 4:36.040 DELETED TRACK LIMITS AT T 9	
63 TIME 1:30.324 DELETED TRACK LIMITS AT T 9	
17 TIME 3:29.522 DELETED TRACK LIMITS AT T 9	
19 TIME 2:38.457 DELETED TRACK LIMITS AT T 9	
47 TIME 1:30.954 DELETED TRACK LIMITS AT T 9	
777 TIME 1:32.510 DELETED TRACK LIMITS AT T 1	
19 TIME 1:30.877 DELETED TRACK LIMITS AT T 9	
19 TIME 1:30.982 DELETED TRACK LIMITS AT T 9	

Published at:				Track Temp: 39.1 °C	Air Temp: 25.5	°C Humidity:	37 % Track Status: DRY
Stewards:			Rad	ce Director:		Timekeeper:	Luis Angel García Nuñez JOB/I-0020-ESP
CTSI20121	ECCONO CCCC	MICHELIN			DAMTC	Real Federación Española de Automovilismo	INTERNATIONAL STREET



Red Bull Ring International GT Open



Free Practice - 2 4318 m. Provisional Results by Class

<u>Cls</u>	<u>N°</u>	Entrant/Team	Nat	Driver 1	<u>Nat</u>	Driver 2	<u>Nat</u>	Vehicle	Cat	<u>Cls</u>	Laps	Best	<u>Time</u>	<u>Gap</u>	Interval	Km/h
		International GT Open														
		international GT Open	_													
1	77	Lechner Racing		al Faisal Al Zubair	WWO	Andy Soucek	<mark>.</mark> සි	Porsche 911 GT3-R II 2019	PRO	1	25	17	1:29.099			174.4
2	15	Twin Busch by Equipe Vitesse		Mario Hirsch	BEC	Dominik Schraml	Ē	Mercedes AMG GT3 - 2020	PROAM	1	28	8	1:29.255	0.156	0.156	174.1
3	22	Balfe Motorsport		§ Shaun Balfe		Adam Carroll	N N N N N N N N N N N N N N N N N N N	Audi R8 GT3 LMS 2019	PROAM	2	33	9	1:29.391	0.292	0.136	173.8
4	777	Olimp Racing		g Marcin Jedlinski	<u>ğ</u>	Karol Basz	ğ	Mercedes AMG GT3 - 2020	PROAM	3	29	10	1:29.639	0.540	0.248	173.4
5	72	Inception Racing		8 Nick Moss	New Yes	Joe Osborne	New York	McLaren 720 S GT3	PROAM	4	34	5	1:29.699	0.600	0.060	173.2
6	63	Vincenzo Sospiri Racing		Michele Beretta	Ę	Frederik Schandorff	ž	Lamborghini Huracan GT3 EVO	PRO	2	30	25	1:29.875	0.776	0.176	172.9
7	69	TF Sport		§ Sam De Haan	Ser No.	Charlie Eastwood	RL	Aston Martin GT3 AMR MY2019	PRO	3	28	22	1:29.970	0.871	0.095	172.7
8	17	HP Racing International		Gerhard Tweraser	AUT	Jan Seyffert	BE	Lamborghini Huracan GT3 EVO	PROAM	5	34	9	1:30.063	0.964	0.093	172.5
9	5	Olimp Racing		d Stanislaw Jedlinski	Pol	Krystian Korzeniowski	d l	Audi R8 GT3 LMS 2018	AM	1	34	32	1:30.155	1.056	0.092	172.4
10	47	AKM Motorsport	•	Florian Scholze	BEU	Nico Bastian	E	Mercedes AMG GT3 - 2020	PROAM	6	30	8	1:30.400	1.301	0.245	171.9
11	11	Reno Racing		ž Jens Reno Moller	DNK	Marcus Paverud	No	Honda NSX GT3 Evo	PROAM	7	34	15	1:30.530	1.431	0.130	171.7
12	19	Vincenzo Sospiri Racing		Baptiste Moulin	BEL	Yuki Nemoto	• स्	Lamborghini Huracan GT3 EVO	PRO	4	27	8	1:30.612	1.513	0.082	171.5
13	7	Inception Racing		8 Brendan Iribe	ASU	Ollie Millroy	New York, New Yo	McLaren 720 S GT3	PROAM	8	32	27	1:30.651	1.552	0.039	171.4

## \* PENALTIES

		JOB/I-0020-ESP
Stewards:	Race Director:	Timekeeper: Luis Angel García Nuñez
Published at:	Track Temp: <b>39.1 °C</b> Air Tem	p: 25.5 °C Humidity: 37 % Track Status: DRY
CAR 11 TIME 1:30.804 DELETED TRACK LIMITS AT T 9		
CAR 47 TIME 1:30.447 DELETED TRACK LIMITS AT T 9		
CAR 7 TIME 1:30.759 DELETED TRACK LIMITS AT T 9		
CAR 63 TIME 1:30.466 DELETED TRACK LIMITS AT T 9		
CAR 77 TIME 1:29.471 DELETED TRACK LIMITS AT T 9		
CAR 17 TIME 1:30.570 DELETED TRACK LIMITS AT T 9		
CAR 7 TIME 1:31.266 DELETED TRACK LIMITS AT T 9		
CAR 11 TIME 1:36.053 DELETED TRACK LIMITS AT T 1		
CAR 22 TIME 1:29.541 DELETED TRACK LIMITS AT T 9		
CAR 11 TIME 1:30.521 DELETED TRACK LIMITS AT T 9		
CAR 11 TIME 1:32:157 DELETED TRACK LIMITS AT T 1		
CAR 77 TIME 1:30.925 DELETED TRACK LIMITS AT T 9		
CAR 69 TIME 1:30.726 DELETED TRACK LIMITS AT T 9		
CAR 5 TIME 1:30.071 DELETED TRACK LIMITS AT T 9 CAR 72 TIME 1:29.772 DELETED TRACK LIMITS AT T 9		
CAR 22 TIME 1:31.124 DELETED TRACK LIMITS AT T 1 CAR 5 TIME 1:38.071 DELETED TRACK LIMITS AT T 9		
CAR 63 TIME 1:31.041 DELETED TRACK LIMITS AT T 1		



















Free Practice - 2
Red Bull Ring 4.318 m. Provisional Results by Class
CAR 47 TIME 1:30.455 DELETED TRACK LIMITS AT T 1
CAR 19 TIME 1:32.496 DELETED TRACK LIMITS AT T 9
CAR 7 TIME 1:31.346 DELETED TRACK LIMITS AT T 1
CAR 5 TIME 1:36.011 DELETED TRACK LIMITS AT T 1
CAR 72 TIME 1:31.068 DELETED TRACK LIMITS AT T 9
CAR 17 TIME 1:32.172 DELETED TRACK LIMITS AT T 9
CAR 63 AND 11 UNDER INVESTIGATION
CAR 63 TIME 1:30.215 DELETED TRACK LIMITS AT T 9
CAR 7 TIME 1:31.179 DELETED TRACK LIMITS AT T 9
CAR 72 TIME 3:33.575 DELETED TRACK LIMITS AT T 9
CAR 7 TIME 1:31.048 DELETED TRACK LIMITS AT T 9
CAR 11 TIME 2:44.968 DELETED TRACK LIMITS AT T 9
CAR 7 TIME 1:31.001 DELETED TRACK LIMITS AT T 9
CAR 19 TIME 1:31.563 DELETED TRACK LIMITS AT T 9
CAR 7 TIME 1:30.981 DELETED TRACK LIMITS AT T 9
CAR 72 TIME 1:31.180 DELETED TRACK LIMITS AT T 9
CAR 19 TIME 1:30.982 DELETED TRACK LIMITS AT T 9
CAR 19 TIME 1:30.877 DELETED TRACK LIMITS AT T 9
CAR 777 TIME 1:32.510 DELETED TRACK LIMITS AT T 1
CAR 47 TIME 1:30.954 DELETED TRACK LIMITS AT T 9
CAR 19 TIME 2:38.457 DELETED TRACK LIMITS AT T 9
CAR 17 TIME 3:29.522 DELETED TRACK LIMITS AT T 9
CAR 63 TIME 1:30.324 DELETED TRACK LIMITS AT T 9
CAR 47 TIME 4:36.040 DELETED TRACK LIMITS AT T 9
CAR 17 TIME 1:31.958 DELETED TRACK LIMITS AT T 9
CAR 47 TIME 1:31.626 DELETED TRACK LIMITS AT T 9
CAR 7 TIME 1:30.561 DELETED TRACK LIMITS AT T 9
CAR 7 TIME 1:30.574 DELETED TRACK LIMITS AT T 9
CAR 63 TIME 1:30.367 DELETED TRACK LIMITS AT T 9
CAR 7 TIME 1:30.572 DELETED TRACK LIMITS AT T 9
CAR 11 TIME 1:32.157 DELETED TRACK LIMITS AT T 1
CAR 77 TIME 1:30.925 DELETED TRACK LIMITS AT T 9
CAR 69 TIME 1:30.726 DELETED TRACK LIMITS AT T 9
CAR 72 TIME 1:29.772 DELETED TRACK LIMITS AT T 9
CAR 5 TIME 1:38.071 DELETED TRACK LIMITS AT T 9

Published at:				Track Temp: 39.1 °C	Air Temp: 25.	5 °C Humidity:	37 % Track Status: DRY		
Stewards:			Ra	ce Director:		Timekeeper:			
							JOB/I-0020-ESP		
GTSPOLL	E C	MICHELIN			DAMIC	Real Federación Española de Antomorilismo	INTERNATIONAL VERITY AUGUSTAN		



Red Bull Ring International GT Open

Free Practice - 2



Red Bull Ring 4.318 m. Provisional Results by Class
CAR 22 TIME 1:31.124 DELETED TRACK LIMITS AT T 1
CAR 63 TIME 1:31.041 DELETED TRACK LIMITS AT T 1
CAR 19 TIME 1:31.053 DELETED TRACK LIMITS AT T 9
CAR 11 TIME 1:30.521 DELETED TRACK LIMITS AT T 9
CAR 63 AND 11 UNDER INVESTIGATION
CAR 17 TIME 1:32.172 DELETED TRACK LIMITS AT T 9
CAR 72 TIME 1:31.068 DELETED TRACK LIMITS AT T 9
CAR 5 TIME 1:36.011 DELETED TRACK LIMITS AT T 1
CAR 7 TIME 1:31.346 DELETED TRACK LIMITS AT T 1
CAR 19 TIME 1:32.496 DELETED TRACK LIMITS AT T 9
CAR 47 TIME 1:30.455 DELETED TRACK LIMITS AT T 1
CAR 11 TIME 1:30.804 DELETED TRACK LIMITS AT T 9
CAR 47 TIME 1:30.447 DELETED TRACK LIMITS AT T 9
CAR 7 TIME 1:30.759 DELETED TRACK LIMITS AT T 9
CAR 63 TIME 1:30.466 DELETED TRACK LIMITS AT T 9
CAR 77 TIME 1:29.471 DELETED TRACK LIMITS AT T 9
CAR 17 TIME 1:30.570 DELETED TRACK LIMITS AT T 9
CAR 7 TIME 1:31.266 DELETED TRACK LIMITS AT T 9
CAR 11 TIME 1:36.053 DELETED TRACK LIMITS AT T 1
CAR 22 TIME 1:29.541 DELETED TRACK LIMITS AT T 9
CAR 63 TIME 1:30.215 DELETED TRACK LIMITS AT T 9
CAR 72 TIME 3:33.575 DELETED TRACK LIMITS AT T 9
CAR 7 TIME 1:31.179 DELETED TRACK LIMITS AT T 9
CAR 72 TIME 1:31.180 DELETED TRACK LIMITS AT T 9
CAR 7 TIME 1:30.981 DELETED TRACK LIMITS AT T 9
CAR 19 TIME 1:31.563 DELETED TRACK LIMITS AT T 9
CAR 7 TIME 1:31.001 DELETED TRACK LIMITS AT T 9
CAR 11 TIME 2:44.968 DELETED TRACK LIMITS AT T 9
CAR 7 TIME 1:31.048 DELETED TRACK LIMITS AT T 9
CAR 7 TIME 1:30.572 DELETED TRACK LIMITS AT T 9
CAR 63 TIME 1:30.367 DELETED TRACK LIMITS AT T 9
CAR 7 TIME 1:30.574 DELETED TRACK LIMITS AT T 9
CAR 7 TIME 1:30.561 DELETED TRACK LIMITS AT T 9
CAR 47 TIME 1:31.626 DELETED TRACK LIMITS AT T 9
CAR 17 TIME 1:31.958 DELETED TRACK LIMITS AT T 9

Published at:				Track Temp: 39.1 °C	Air Temp: 25.5	<b>°C</b> Humidity:	37 % Track Status: DRY
Stewards:			Ra	ce Director:		Timekeeper:	Luis Angel García Nuñez JOB/I-0020-ESP
GTSI-OLIT	E <b>Crono</b>	MICHELIN	Panta RACING FUEL		DAMIC DAMIC	Real Federación Española éc Automorifismo	INTERNAL SERIES Internal





Red Bull Ring 4.318 m. Provisional Results by Class
CAR 47 TIME 4:36.040 DELETED TRACK LIMITS AT T 9
CAR 63 TIME 1:30.324 DELETED TRACK LIMITS AT T 9
CAR 17 TIME 3:29.522 DELETED TRACK LIMITS AT T 9
CAR 19 TIME 2:38.457 DELETED TRACK LIMITS AT T 9
CAR 47 TIME 1:30.954 DELETED TRACK LIMITS AT T 9
CAR 777 TIME 1:32.510 DELETED TRACK LIMITS AT T 1
CAR 19 TIME 1:30.877 DELETED TRACK LIMITS AT T 9
CAR 19 TIME 1:30.982 DELETED TRACK LIMITS AT T 9

Published at:				Track Temp: 39.1 °C	Air Temp: 25	5.5 °C Humidity:	37 % Track Status: DRY
Stewards:			Ra	ce Director:		Timekeeper:	Luis Angel García Nuñez JOB/I-0020-ESP
GTSL2QL21 OKCANIZACION	<b>E</b>	MICHELIN			DAMTC	Reil Forcacio Espatola de Automovilismo	INTERNATIONAL SERVICE VICTORIAN





5		Stanislaw Jedli	inski	Au	udi R8 G	T3 LMS 2018	7		Brendan Iribe			McLar	en 720 S GT3
	AM	Krystian Korze	niowski			Olimp Racing		PROAM	Ollie Millroy			Inc	eption Racing
Lap D	<u>Time</u>	Sector 1	Sector 2	Sector 3	<u>T. Spd</u>	Elapsed	Lap D	<u>Time</u>	Sector 1	Sector 2	Sector 3	<u>T. Spd</u>	Elapsed
1	15:14:27.398	15:13:13.612	43.028	30.758	219.9	15:14:27.398	1	15:17:43.315	15:16:30.820	43.265	29.230	169.0	15:17:43.315
2	1:35.954	23.852	42.387	29.715	232.2	15:16:03.352	2	1:33.819	23.094	42.005	28.720	229.7	15:19:17.134
3	<del>1:38.071</del>	24.390	42.545	31.136	232.7	15:17:41.423	3	1:33.117	23.441	41.409	28.267	221.7	15:20:50.251
4	1:35.184	23.314	42.168	29.702	233.7	15:19:16.607	4	1:32.368	22.874	41.108	28.386	231.7	15:22:22.619
5	1:37.286	23.744	43.145	30.397	232.7	15:20:53.893	5	1:40.374 F	22.908	41.232	36.234	230.7	15:24:02.993
6	1:35.836	23.779	41.964	30.093	230.7	15:22:29.729	6	2:17.753	1:08.698	40.858	28.197	227.8	15:26:20.746
7	1:36.539	23.463	42.060	31.016	231.7	15:24:06.268	7	<del>1:31.266</del>	22.639	40.566	28.061	231.2	15:27:52.012
8	1:37.447	23.536	42.413	31.498	231.2	15:25:43.715	8	1:31.161	22.642	40.708	27.811	231.2	15:29:23.173
9	1:37.717	24.954	42.336	30.427	229.7	15:27:21.432	9	1:31.224	22.690	40.769	27.765	230.7	15:30:54.397
10	1:36.388	23.435	42.611	30.342	231.2	15:28:57.820	10	1:30.854	22.582	40.602	27.670	231.7	15:32:25.251
11	1:37.549	23.689	42.211	31.649	231.2	15:30:35.369	11	<del>1:30.759</del>	22.454	40.520	27.785	231.2	15:33:56.010
12	1:35.895	23.558	42.185	30.152	232.7	15:32:11.264	12	1:31.615	22.693	40.961	27.961	231.2	15:35:27.625
13	1:36.512	23.843	42.532	30.137	231.7	15:33:47.776	13	1:32.938	22.441	40.679	29.818	231.2	15:37:00.563
14	1:36.413	23.425	42.476	30.512	231.7	15:35:24.189	14	<del>1:31.346</del>	22.675	40.731	27.940	230.7	15:38:31.909
15	1:37.590	23.986	42.169	31.435	230.7	15:37:01.779	15	1:37.072 F	22.460	40.575	34.037	232.2	15:40:08.981
16	<del>1:36.011</del>	23.536	42.596	29.879	231.7	15:38:37.790	16	3:37.660	2:28.511	41.194	27.955	227.3	15:43:46.641
17	1:36.068	23.227	42.543	30.298	232.2	15:40:13.858	17	<del>1:31.179</del>	22.567	40.719	27.893	229.2	15:45:17.820
18	1:47.022 P	23.314	42.759	40.949	231.7	15:42:00.880	18	<del>1:31.048</del>	22.480	40.757	27.811	230.2	15:46:48.868
19	5:12.529	4:03.232	41.108	28.189	203.3	15:47:13.409	19	<del>1:31.001</del>	22.438	40.652	27.911	231.7	15:48:19.869
20	1:31.725	22.725	40.862	28.138	231.7	15:48:45.134	20	<del>1:30.981</del>	22.524	40.581	27.876	231.7	15:49:50.850
21	1:31.686	22.826	40.761	28.099	232.7	15:50:16.820	21	1:36.832 F	22.508	40.566	33.758	231.7	15:51:27.682
22	1:30.883	22.630	40.387	27.866	233.2	15:51:47.703	22	5:12.158	4:03.109	41.122	27.927	228.3	15:56:39.840
23	1:36.411 P	22.496	40.466	33.449	233.7	15:53:24.114	23	1:31.063	22.526	40.781	27.756	231.2	15:58:10.903
24	3:27.403	2:15.879	42.162	29.362	196.3	15:56:51.517	24	1:31.126	22.534	40.784	27.808	231.7	15:59:42.029
25	1:30.894	22.686	40.488	27.720	233.7	15:58:22.411	25	1:35.204 F	22.455	40.571	32.178	231.7	16:01:17.233
26	1:32.601	22.758	41.682	28.161	223.6	15:59:55.012	26	3:15.663	2:06.952	40.920	27.791	228.8	16:04:32.896
27	1:35.324	22.849	41.255	31.220	233.2	16:01:30.336	27	<u>1:30.651</u>	22.445	40.531	27.675	231.7	16:06:03.547
28	1:37.491 P	22.705	40.821	33.965	232.7	16:03:07.827	28	1:30.736	22.455	40.615	27.666	233.2	16:07:34.283
29	3:00.407	1:52.015	40.573	27.819	228.8	16:06:08.234	29	<del>1:30.561</del>	22.377	40.600	<u>27.584</u>	233.2	16:09:04.844
30	1:30.577	22.757	<u>40.147</u>	27.673	233.7	16:07:38.811	30	<del>1:30.574</del>	22.444	40.490	27.640	232.2	16:10:35.418
31	1:30.193	22.424	40.153	27.616	234.7	16:09:09.004	31	<del>1:30.572</del>	22.363	40.613	27.596	232.7	16:12:05.990
32	<u>1:30.155</u>	22.580	40.166	<u>27.409</u>	233.7	16:10:39.159	32	1:35.206 F	22.385	<u>40.419</u>	32.402	233.7	16:13:41.196
33	1:30.619	22.656	40.202	27.761	233.7	16:12:09.778							
34	1:39.922 P	23.239	40.798	35.885	232.2	16:13:49.700							





















11	11 Jens Reno Moller			Honda NSX GT3 Evo $15$					Mario Hirsch				G GT3 - 2020
	PROAM	Marcus Paveru	ıd	Reno Racing				PROAM	Dominik Schra	ml	Twin Bu	sch by E	quipe Vitesse
<u>Lap</u> D	<u>Time</u>	Sector 1	Sector 2	Sector 3	<u>T. Spd</u>	Elapsed	Lap D	<u>Time</u>	Sector 1	Sector 2	Sector 3	<u>T. Spd</u>	Elapsed
1	15:14:51.911	15:13:32.471	48.407	31.033	188.1	15:14:51.911	1	15:14:55.333	15:13:45.784	41.492	28.057	222.2	15:14:55.333
2	1:42.341	24.183	46.801	31.357	201.8	15:16:34.252	2	1:31.439	22.698	40.924	27.817	231.7	15:16:26.772
3	1:32.381	23.172	41.178	28.031	232.2	15:18:06.633	3	1:31.015	22.475	40.776	27.764	232.2	15:17:57.787
4	1:31.145	22.649	40.451	28.045	234.2	15:19:37.778	4	1:30.697	22.538	40.480	27.679	231.7	15:19:28.484
5	<del>1:32.157</del>	23.167	41.149	27.841	227.3	15:21:09.935	5	1:36.105 F	22.529	40.492	33.084	232.2	15:21:04.589
6	<del>1:30.521</del>	22.528	40.300	27.693	233.7	15:22:40.456	6	2:21.296	1:13.391	40.375	27.530	225.9	15:23:25.885
7	1:31.643	22.591	40.634	28.418	234.2	15:24:12.099	7	1:29.580	22.371	39.944	<u>27.265</u>	231.2	15:24:55.465
8	1:31.497	22.537	40.590	28.370	233.7	15:25:43.596	8	<u>1:29.255</u>	<u>22.182</u>	<u>39.732</u>	27.341	231.7	15:26:24.720
9	<del>1:36.053</del> P	22.698	40.553	32.802	232.2	15:27:19.649	9	1:33.918 F	22.246	39.927	31.745	231.7	15:27:58.638
10	2:51.845	1:42.271	41.398	28.176	230.2	15:30:11.494	10	2:07.827	1:00.565	39.907	27.355	227.8	15:30:06.465
11	1:31.225	22.649	40.889	27.687	233.2	15:31:42.719	11	1:29.552	22.281	39.971	27.300	231.7	15:31:36.017
12	1:31.091	22.638	40.704	27.749	233.7	15:33:13.810	12	1:34.052 F	22.279	40.087	31.686	232.7	15:33:10.069
13	<del>1:30.804</del>	22.614	40.622	27.568	232.7	15:34:44.614	13	8:21.814	7:06.898	45.885	29.031	163.6	15:41:31.883
14	1:30.860	22.424	40.801	27.635	232.7	15:36:15.474	14	1:32.829	23.122	41.321	28.386	229.7	15:43:04.712
15	<u>1:30.530</u>	22.564	40.470	<u>27.496</u>	232.7	15:37:46.004	15	1:31.560	22.749	40.574	28.237	230.2	15:44:36.272
16	1:35.458 P	22.378	40.299	32.781	233.2	15:39:21.462	16	1:31.872	22.791	40.816	28.265	229.2	15:46:08.144
17	3:04.372	1:54.577	41.362	28.433	229.7	15:42:25.834	17	1:32.061	22.944	40.905	28.212	229.7	15:47:40.205
18	1:31.032	22.537	40.644	27.851	232.2	15:43:56.866	18	1:32.317	22.995	40.944	28.378	229.7	15:49:12.522
19	1:35.771 P	22.551	40.823	32.397	231.7	15:45:32.637	19	1:32.503	23.079	41.017	28.407	229.2	15:50:45.025
20	<del>2:44.968</del>	1:35.781	41.114	28.073	229.2	15:48:17.605	20	1:37.964 F	22.810	41.011	34.143	230.2	15:52:22.989
21	1:31.321	22.822	40.528	27.971	232.2	15:49:48.926	21	3:24.509	2:14.375	41.756	28.378	225.9	15:55:47.498
22	1:34.260	23.138	43.128	27.994	231.2	15:51:23.186	22	1:32.093	22.945	40.893	28.255	230.7	15:57:19.591
23	1:31.641	22.958	40.764	27.919	230.7	15:52:54.827	23	1:31.722	22.788	40.701	28.233	230.7	15:58:51.313
24	1:31.596	22.758	40.815	28.023	232.7	15:54:26.423	24	1:31.588	22.718	40.838	28.032	230.2	16:00:22.901
25	1:31.358	22.572	40.539	28.247	233.7	15:55:57.781	25	1:31.496	22.728	40.607	28.161	230.7	16:01:54.397
26	1:37.501 P	22.604	40.617	34.280	234.2	15:57:35.282	26	1:36.500 F	22.731	40.606	33.163	230.7	16:03:30.897
27	3:30.347	2:20.154	42.106	28.087	205.7	16:01:05.629	27	4:00.847	2:52.482	40.607	27.758	225.9	16:07:31.744
28	1:31.246	22.562	40.819	27.865	234.2	16:02:36.875	28	1:34.798 F	22.530	40.360	31.908	231.2	16:09:06.542
29	1:30.843	22.575	40.445	27.823	234.2	16:04:07.718							
30	1:30.783	<u>22.321</u>	40.552	27.910	234.7	16:05:38.501							
31	1:30.576	22.526	<u>40.286</u>	27.764	234.7	16:07:09.077							
32	1:30.679	22.424	40.464	27.791	233.7	16:08:39.756							
33	1:30.693	22.572	40.316	27.805	233.2	16:10:10.449							
34	1:37.132 P	22.454	40.692	33.986	235.2	16:11:47.581							



















17		Gerhard Twera	aser	Lamborgh	ini Huracan GT3 EVO <b>19</b> Baptiste			Baptiste Moulin	า	Lamborgh	ini Hura	ican GT3 EVO	
	PROAM	Jan Seyffert		Н	P Racin	g International		PRO	Yuki Nemoto		Vir	ncenzo	Sospiri Racing
Lap D	<u>Time</u>	Sector 1	Sector 2	Sector 3	<u>T. Spd</u>	Elapsed	Lap D	Time	Sector 1	Sector 2	Sector 3	<u>T. Spd</u>	Elapsed
1	15:14:14.139	15:13:04.810	41.391	27.938	223.6	15:14:14.139	1	15:14:36.378	15:13:26.179	41.533	28.666	221.3	15:14:36.378
2	1:31.545	22.916	40.714	27.915	229.7	15:15:45.684	2	<del>1:31.053</del>	22.681	40.488	27.884	229.2	15:16:07.431
3	1:30.989	22.642	40.587	27.760	230.7	15:17:16.673	3	1:31.735	22.627	40.617	28.491	229.7	15:17:39.166
4	1:30.854	22.711	40.573	27.570	230.7	15:18:47.527	4	1:35.559 P	22.723	40.443	32.393	229.7	15:19:14.725
5	1:30.296	22.490	40.343	27.463	231.2	15:20:17.823	5	6:24.948	5:15.892	41.084	27.972	223.1	15:25:39.673
6	1:37.628 P	22.580	40.365	34.683	230.7	15:21:55.451	6	1:31.100	22.751	40.502	27.847	226.8	15:27:10.773
7	4:13.305	3:04.417	41.145	27.743	224.0	15:26:08.756	7	1:31.046	22.701	40.378	27.967	227.3	15:28:41.819
8	1:30.468	22.675	40.358	27.435	230.7	15:27:39.224	8	<u>1:30.612</u>	22.649	<u>40.336</u>	<u>27.627</u>	227.8	15:30:12.431
9	<u>1:30.063</u>	22.503	<u>40.258</u>	<u>27.302</u>	230.7	15:29:09.287	9	1:34.754 P	22.620	40.431	31.703	229.7	15:31:47.185
10	<del>1:30.570</del>	<u>22.485</u>	40.481	27.604	231.2	15:30:39.857	10	3:29.801	2:19.316	41.723	28.762	200.3	15:35:16.986
11	1:35.015 P	22.489	40.334	32.192	231.2	15:32:14.872	11	<del>1:32.496</del>	23.030	41.117	28.349	226.8	15:36:49.482
12	4:26.386	3:16.304	41.660	28.422	223.6	15:36:41.258	12	1:32.254	22.917	40.925	28.412	226.8	15:38:21.736
13	<del>1:32.172</del>	23.079	40.873	28.220	228.8	15:38:13.430	13	1:32.265	22.915	41.034	28.316	226.8	15:39:54.001
14	1:31.476	22.950	40.547	27.979	229.2	15:39:44.906	14	1:32.147	22.905	41.029	28.213	227.3	15:41:26.148
15	1:31.541	22.807	40.678	28.056	228.8	15:41:16.447	15	1:31.832	22.895	40.839	28.098	227.3	15:42:57.980
16	1:31.605	22.737	40.786	28.082	229.7	15:42:48.052	16	1:35.998 P	22.737	40.585	32.676	227.3	15:44:33.978
17	1:31.537	22.896	40.716	27.925	228.8	15:44:19.589	17	3:28.637	2:19.443	41.103	28.091	223.1	15:48:02.615
18	1:36.649 P	22.759	40.884	33.006	229.2	15:45:56.238	18	<del>1:31.563</del>	22.835	40.859	27.869	226.4	15:49:34.178
19	3:38.886	2:29.678	41.047	28.161	225.9	15:49:35.124	19	<del>1:30.982</del>	22.671	40.541	27.770	227.8	15:51:05.160
20	1:31.616	22.607	40.815	28.194	229.7	15:51:06.740	20	<del>1:30.877</del>	22.694	40.392	27.791	227.8	15:52:36.037
21	1:31.247	22.687	40.738	27.822	230.2	15:52:37.987	21	1:35.231 P	22.812	40.594	31.825	227.3	15:54:11.268
22	1:31.088	22.729	40.505	27.854	230.2	15:54:09.075	22	<del>2:38.457</del>	1:28.236	41.748	28.473	225.4	15:56:49.725
23	1:31.435	22.625	40.584	28.226	230.2	15:55:40.510	23	1:32.086	22.741	40.958	28.387	228.3	15:58:21.811
24	1:31.722	22.837	40.718	28.167	230.7	15:57:12.232	24	1:32.574	23.142	41.235	28.197	228.3	15:59:54.385
25	1:39.790 P	24.436	41.434	33.920	225.9	15:58:52.022	25	1:32.117	22.909	40.883	28.325	227.8	16:01:26.502
26	<del>3:29.522</del>	2:18.988	41.995	28.539	225.0	16:02:21.544	26	1:31.856	22.869	40.802	28.185	227.8	16:02:58.358
27	1:32.335	22.886	41.324	28.125	229.2	16:03:53.879	27	1:36.372 P	22.902	40.830	32.640	228.3	16:04:34.730
28	<del>1:31.958</del>	22.816	40.979	28.163	230.7	16:05:25.837							
29	1:31.567	22.633	40.991	27.943	231.2	16:06:57.404							
30	1:36.342 P	22.627	41.382	32.333	232.2	16:08:33.746							
31	1:48.370	38.545	41.136	28.689	227.8	16:10:22.116							
32	1:31.105	22.754	40.544	27.807	230.7	16:11:53.221							
33	1:31.321	22.729	40.673	27.919	230.7	16:13:24.542							
34	1:37.075 P	23.284	41.320	32.471	230.2	16:15:01.617							



















Red Bull Ring International GT Open Free Practice - 2 Lap Analysis



. .

22		Shaun Balfe		Au	udi R8 GT3 LMS 2019 4		47		Florian Scholz	e	Merce	edes AM	G GT3 - 2020
	PROAM	Adam Carroll			Ba	Ife Motorsport		PROAM	Nico Bastian			A۴	M Motorsport
<u>Lap</u> D	<u>Time</u>	Sector 1	Sector 2	Sector 3	<u>T. Spd</u>	Elapsed	Lap D	<u>Time</u>	Sector 1	Sector 2	Sector 3	<u>T. Spd</u>	<u>Elapsed</u>
1	15:15:07.182	15:13:57.251	41.701	28.230	225.4	15:15:07.182	1	15:17:34.045	15:16:21.388	44.107	28.550	137.0	15:17:34.045
2	1:33.558	22.826	40.799	29.933	230.7	15:16:40.740	2	1:31.336	22.706	40.877	27.753	229.2	15:19:05.381
3	<del>1:31.124</del>	22.635	40.713	27.776	232.2	15:18:11.864	3	1:30.624	22.547	40.534	27.543	231.2	15:20:36.005
4	1:35.661 P	22.526	40.683	32.452	233.2	15:19:47.525	4	1:30.460	22.496	40.385	27.579	231.7	15:22:06.465
5	2:12.682	1:04.421	40.749	27.512	228.8	15:22:00.207	5	1:31.110	22.484	40.350	28.276	231.2	15:23:37.575
6	1:29.846	22.567	40.027	27.252	231.7	15:23:30.053	6	1:35.787 F	22.951	40.802	32.034	229.2	15:25:13.362
7	<del>1:29.541</del>	22.364	40.053	27.124	232.7	15:24:59.594	7	5:55.743	4:46.979	40.953	27.811	225.0	15:31:09.105
8	1:29.527	22.391	<u>39.970</u>	27.166	232.2	15:26:29.121	8	<u>1:30.400</u>	22.513	40.391	27.496	229.7	15:32:39.505
9	<u>1:29.391</u>	22.283	39.985	<u>27.123</u>	232.7	15:27:58.512	9	<del>1:30.447</del>	22.608	40.398	<u>27.441</u>	229.2	15:34:09.952
10	1:34.999 P	22.336	40.057	32.606	232.2	15:29:33.511	10	<del>1:30.455</del>	22.561	40.305	27.589	228.8	15:35:40.407
11	3:27.314	2:15.543	43.260	28.511	179.4	15:33:00.825	11	1:35.775 F	22.550	40.600	32.625	229.2	15:37:16.182
12	1:32.730	22.830	40.999	28.901	229.7	15:34:33.555	12	4:11.370	3:00.880	41.429	29.061	199.2	15:41:27.552
13	1:31.870	22.958	40.860	28.052	231.2	15:36:05.425	13	1:30.998	22.551	<u>40.281</u>	28.166	229.7	15:42:58.550
14	1:31.788	22.880	40.894	28.014	230.7	15:37:37.213	14	1:37.161 F	22.543	40.577	34.041	229.7	15:44:35.711
15	1:30.933	22.674	40.483	27.776	230.7	15:39:08.146	15	2:21.558 F	P 1:08.177	40.832	32.549	225.0	15:46:57.269
16	1:30.730	22.613	40.411	27.706	230.7	15:40:38.876	16	3:06.236	1:56.072	41.244	28.920	225.0	15:50:03.505
17	1:31.066	22.513	40.488	28.065	232.2	15:42:09.942	17	1:31.599	22.734	40.691	28.174	227.8	15:51:35.104
18	1:30.814	22.687	40.409	27.718	230.2	15:43:40.756	18	1:31.337	22.547	40.699	28.091	228.8	15:53:06.441
19	1:30.964	22.574	40.451	27.939	229.7	15:45:11.720	19	<del>1:30.954</del>	22.572	40.568	27.814	229.7	15:54:37.395
20	1:43.443 P	24.999	43.563	34.881	199.6	15:46:55.163	20	1:30.793	<u>22.414</u>	40.597	27.782	229.2	15:56:08.188
21	6:48.910	5:37.681	43.100	28.129	200.0	15:53:44.073	21	1:30.852	22.483	40.521	27.848	230.2	15:57:39.040
22	1:31.485	22.571	41.052	27.862	229.7	15:55:15.558	22	1:32.321	22.653	41.638	28.030	229.2	15:59:11.361
23	1:34.796	23.080	43.240	28.476	228.8	15:56:50.354	23	1:37.284 F	22.572	40.629	34.083	229.2	16:00:48.645
24	1:39.337	22.587	45.866	30.884	232.2	15:58:29.691	24	<del>4:36.040</del>	3:26.812	41.043	28.185	224.0	16:05:24.685
25	1:31.143	22.679	40.559	27.905	229.7	16:00:00.834	25	1:31.295	22.694	40.758	27.843	229.2	16:06:55.980
26	1:35.627	23.050	41.155	31.422	229.7	16:01:36.461	26	<del>1:31.626</del>	22.575	41.034	28.017	229.7	16:08:27.606
27	1:32.694	22.534	40.574	29.586	230.2	16:03:09.155	27	1:31.199	22.612	40.752	27.835	229.2	16:09:58.805
28	1:31.366	22.804	40.712	27.850	230.7	16:04:40.521	28	1:30.975	22.545	40.596	27.834	229.2	16:11:29.780
29	1:34.467	22.551	42.558	29.358	232.7	16:06:14.988	29	1:31.405	22.643	40.757	28.005	229.2	16:13:01.185
30	1:37.935 P	23.156	41.421	33.358	229.2	16:07:52.923	30	1:51.392 F	22.735	54.184	34.473	228.8	16:14:52.577
31	2:55.397	1:46.898	40.826	27.673	225.9	16:10:48.320							
32	1:30.285	22.392	40.410	27.483	231.2	16:12:18.605							
33	1:35.330 P	22.425	40.487	32.418	233.2	16:13:53.935							





















- -

63		Michele Berett	а	Lamborgh	ini Hura	can GT3 EVO	69		Sam De Haan		Aston Mart	in GT3 A	MR MY2019
	PRO	Frederik Schar	ndorff	Vir	ncenzo	Sospiri Racing		PRO	Charlie Eastwo	od			TF Sport
Lap D	Time	Sector 1	Sector 2	Sector 3	<u>T. Spd</u>	Elapsed	Lap D	Time	Sector 1	Sector 2	Sector 3	<u>T. Spd</u>	Elapsed
1	15:15:52.720	15:14:40.591	41.205	30.924	224.5	15:15:52.720	1	15:15:59.373	15:14:49.305	41.404	28.664	225.9	15:15:59.373
2	<del>1:31.041</del>	22.545	40.706	27.790	229.7	15:17:23.761	2	1:31.484	22.528	40.849	28.107	233.7	15:17:30.857
3	1:30.617	22.552	40.527	27.538	229.7	15:18:54.378	3	<del>1:30.726</del>	22.439	40.324	27.963	233.2	15:19:01.583
4	1:30.506	22.497	40.407	27.602	230.2	15:20:24.884	4	1:30.234	22.314	40.348	27.572	232.7	15:20:31.817
5	1:36.679 P	22.595	40.517	33.567	230.2	15:22:01.563	5	1:30.369	22.497	40.215	27.657	234.2	15:22:02.186
6	7:16.604	6:06.409	42.131	28.064	153.1	15:29:18.167	6	2:27.194 P	22.415	40.318	1:24.461	233.7	15:24:29.380
7	1:30.910	22.597	40.567	27.746	230.2	15:30:49.077	7	5:33.058	4:24.569	40.758	27.731	226.8	15:30:02.438
8	<del>1:30.466</del>	22.549	40.368	27.549	230.7	15:32:19.543	8	1:30.134	22.498	40.233	<u>27.403</u>	231.7	15:31:32.572
9	1:38.068 P	22.443	40.556	35.069	230.2	15:33:57.611	9	1:29.998	22.335	40.194	27.469	233.7	15:33:02.570
10	4:58.154	3:49.042	41.250	27.862	221.3	15:38:55.765	10	1:30.124	<u>22.214</u>	40.332	27.578	233.7	15:34:32.694
11	<del>1:30.215</del>	22.549	40.156	27.510	229.7	15:40:25.980	11	1:33.695 P	22.255	<u>40.115</u>	31.325	233.2	15:36:06.389
12	1:30.470	22.688	40.226	27.556	229.2	15:41:56.450	12	2:42.957	1:33.594	41.064	28.299	227.8	15:38:49.346
13	1:30.017	22.438	40.183	27.396	228.8	15:43:26.467	13	1:31.000	22.641	40.417	27.942	232.2	15:40:20.346
14	1:35.226 P	22.565	40.192	32.469	228.8	15:45:01.693	14	1:30.937	22.523	40.491	27.923	231.7	15:41:51.283
15	2:57.762	1:49.318	40.418	28.026	225.9	15:47:59.455	15	1:30.734	22.496	40.464	27.774	231.7	15:43:22.017
16	1:30.566	22.658	40.287	27.621	228.8	15:49:30.021	16	1:36.075 P	22.403	40.579	33.093	231.7	15:44:58.092
17	1:30.323	22.594	40.190	27.539	230.2	15:51:00.344	17	2:36.623	1:27.335	40.941	28.347	227.3	15:47:34.715
18	1:30.299	22.710	40.105	27.484	229.2	15:52:30.643	18	1:30.791	22.480	40.414	27.897	231.2	15:49:05.506
19	1:30.083	22.576	40.169	27.338	230.2	15:54:00.726	19	1:30.544	22.383	40.351	27.810	232.2	15:50:36.050
20	1:29.994	22.488	40.217	<u>27.289</u>	229.7	15:55:30.720	20	1:36.953 P	22.365	40.589	33.999	232.7	15:52:13.003
21	1:36.718 P	22.536	40.128	34.054	230.7	15:57:07.438	21	2:37.098	1:28.934	40.538	27.626	230.2	15:54:50.101
22	3:53.224	2:44.485	40.643	28.096	226.4	16:01:00.662	22	<u>1:29.970</u>	22.315	40.231	27.424	233.7	15:56:20.071
23	<del>1:30.324</del>	22.485	40.254	27.585	229.2	16:02:30.986	23	1:30.157	22.313	40.209	27.635	233.2	15:57:50.228
24	1:30.084	22.317	40.129	27.638	229.7	16:04:01.070	24	1:33.595 P	22.237	40.180	31.178	234.2	15:59:23.823
25	<u>1:29.875</u>	22.372	40.111	27.392	230.2	16:05:30.945	25	7:48.187	6:31.266	46.803	30.118	170.8	16:07:12.010
26	1:37.629 P	<u>22.294</u>	40.334	35.001	229.2	16:07:08.574	26	1:36.519	24.665	43.432	28.422	196.7	16:08:48.529
27	2:55.980	1:46.852	41.103	28.025	226.8	16:10:04.554	27	1:32.274	23.020	41.296	27.958	226.8	16:10:20.803
28	<del>1:30.367</del>	22.473	40.286	27.608	229.7	16:11:34.921	28	1:41.868 P	22.455	44.064	35.349	232.7	16:12:02.671
29	1:29.922	22.466	<u>40.084</u>	27.372	230.7	16:13:04.843							
30	1:37.489 P	22.428	40.916	34.145	231.2	16:14:42.332							



















Red Bull Ring International GT Open Free Practice - 2 Lap Analysis



72		Nick Moss			McLar	en 720 S GT3	77		Al Faisal Al Zu	bair	Porsc	he 911 (	GT3-R II 2019
	PROAM	Joe Osborne			Inc	ception Racing		PRO	Andy Soucek			Le	echner Racing
Lap D	<u>Time</u>	Sector 1	Sector 2	Sector 3	<u>T. Spd</u>	Elapsed	Lap D	<u>Time</u>	Sector 1	Sector 2	Sector 3	<u>T. Spd</u>	Elapsed
1	15:13:38.995	15:12:29.510	40.953	28.532	225.9	15:13:38.995	1	15:16:59.867	15:15:51.098	41.261	27.508	226.4	15:16:59.867
2	1:29.702	22.283	40.067	<u>27.352</u>	232.2	15:15:08.697	2	1:29.888	22.535	40.298	27.055	232.7	15:18:29.755
3	1:30.160	22.215	40.318	27.627	233.2	15:16:38.857	3	<del>1:30.925</del>	22.401	40.020	28.504	233.7	15:20:00.680
4	<del>1:29.772</del>	22.272	40.083	27.417	233.7	15:18:08.629	4	1:29.120	22.254	39.826	<u>27.040</u>	233.2	15:21:29.800
5	<u>1:29.699</u>	22.110	40.083	27.506	234.2	15:19:38.328	5	1:35.799 P	22.358	40.394	33.047	233.7	15:23:05.599
6	1:33.332 P	22.280	39.985	31.067	233.7	15:21:11.660	6	3:10.579	1:56.974	44.623	28.982	229.7	15:26:16.178
7	2:58.747	1:50.677	40.069	28.001	229.2	15:24:10.407	7	1:29.906	22.242	40.059	27.605	232.7	15:27:46.084
8	1:33.851 P	22.342	<u>39.953</u>	31.556	233.7	15:25:44.258	8	1:30.282	22.211	40.636	27.435	232.7	15:29:16.366
9	2:35.802	1:25.305	41.850	28.647	228.8	15:28:20.060	9	<del>1:29.471</del>	22.111	39.831	27.529	232.7	15:30:45.837
10	1:31.813	22.767	40.871	28.175	232.2	15:29:51.873	10	1:36.808 P	23.580	40.997	32.231	231.2	15:32:22.645
11	1:31.682	22.812	40.847	28.023	231.7	15:31:23.555	11	4:00.529	2:47.361	43.633	29.535	229.7	15:36:23.174
12	1:31.253	22.559	40.585	28.109	232.7	15:32:54.808	12	1:29.499	22.263	39.895	27.341	232.7	15:37:52.673
13	1:31.188	22.459	40.578	28.151	232.7	15:34:25.996	13	1:29.106	22.080	39.748	27.278	232.7	15:39:21.779
14	1:30.925	22.481	40.512	27.932	233.2	15:35:56.921	14	1:35.281 P	22.168	40.130	32.983	231.7	15:40:57.060
15	<del>1:31.068</del>	22.644	40.516	27.908	232.7	15:37:27.989	15	3:47.061	2:27.339	51.667	28.055	161.1	15:44:44.121
16	1:31.087	22.515	40.583	27.989	233.2	15:38:59.076	16	1:29.492	22.288	39.965	27.239	231.2	15:46:13.613
17	1:30.607	22.395	40.421	27.791	233.2	15:40:29.683	17	<u>1:29.099</u>	22.140	<u>39.737</u>	27.222	233.2	15:47:42.712
18	1:37.360 P	22.344	41.154	33.862	233.7	15:42:07.043	18	1:40.677 P	22.052	40.401	38.224	233.7	15:49:23.389
19	<del>3:33.575</del>	2:23.414	40.857	29.304	228.3	15:45:40.618	19	4:18.738	3:09.862	41.296	27.580	197.0	15:53:42.127
20	1:31.395	22.641	40.643	28.111	231.7	15:47:12.013	20	1:29.511	22.198	40.021	27.292	231.7	15:55:11.638
21	1:31.459	22.640	40.880	27.939	232.2	15:48:43.472	21	1:29.221	22.064	39.923	27.234	233.7	15:56:40.859
22	<del>1:31.180</del>	22.498	40.635	28.047	231.7	15:50:14.652	22	1:36.332 P	23.293	40.449	32.590	232.2	15:58:17.191
23	1:31.396	22.508	40.793	28.095	232.7	15:51:46.048	23	3:12.375	2:04.328	40.299	27.748	229.2	16:01:29.566
24	1:36.505 P	22.564	40.894	33.047	232.7	15:53:22.553	24	1:40.648	22.340	40.128	38.180	232.2	16:03:10.214
25	3:01.333	1:52.428	40.842	28.063	231.2	15:56:23.886	25	1:38.230 P	24.199	40.381	33.650	229.7	16:04:48.444
26	1:31.473	22.516	40.909	28.048	233.2	15:57:55.359							
27	1:31.183	22.603	40.679	27.901	233.7	15:59:26.542							
28	1:35.832 P	22.515	40.719	32.598	233.2	16:01:02.374							
29	2:32.169	1:24.136	40.463	27.570	230.2	16:03:34.543							
30	1:30.081	22.418	40.228	27.435	233.7	16:05:04.624							
31	1:30.131	22.284	40.054	27.793	234.7	16:06:34.755							
32	1:29.884	<u>22.098</u>	40.333	27.453	234.2	16:08:04.639							
33	1:34.271 P	22.149	40.917	31.205	234.7	16:09:38.910							



34

2:38.554 P

1:24.858

40.970

32.726 231.7 16:12:17.464















Red Bull Ring International GT Open Free Practice - 2 Lap Analysis



777			Marcin Jedlinsl	-	Merce	des AM	G GT3 - 2020
	PROAM		Karol Basz				Olimp Racing
Lap D	<u>Time</u>		Sector 1	Sector 2	Sector 3	T. Spd	Elapsed
1	15:14:32.353		15:13:23.016	41.014	28.323	225.4	15:14:32.353
2	1:31.130		22.628	40.475	28.027	231.7	15:16:03.483
3	1:33.434		23.024	40.585	29.825	231.2	15:17:36.917
4	1:30.885		22.355	40.583	27.947	234.2	15:19:07.802
5	1:31.176		22.255	40.986	27.935	234.2	15:20:38.978
6	1:44.865	Ρ	30.086	41.469	33.310	211.3	15:22:23.843
7	5:08.875		4:01.022	40.358	27.495	226.4	15:27:32.718
8	1:29.979		22.334	40.165	27.480	231.7	15:29:02.697
9	1:30.746		22.300	<u>40.040</u>	28.406	230.7	15:30:33.443
10	<u>1:29.639</u>		22.236	40.143	<u>27.260</u>	231.7	15:32:03.082
11	1:35.425	Ρ	22.371	40.121	32.933	231.7	15:33:38.507
12	4:48.595		3:40.781	40.359	27.455	226.4	15:38:27.102
13	1:30.110		22.375	40.165	27.570	231.2	15:39:57.212
14	1:32.586		22.252	40.434	29.900	232.2	15:41:29.798
15	1:30.242		22.302	40.381	27.559	231.7	15:43:00.040
16	1:36.990	Ρ	<u>22.212</u>	40.103	34.675	232.2	15:44:37.030
17	2:45.815	Ρ	1:32.688	40.663	32.464	227.3	15:47:22.845
18	2:40.567	Ρ	1:27.758	40.443	32.366	226.8	15:50:03.412
19	3:20.651		2:10.962	41.488	28.201	224.5	15:53:24.063
20	<del>1:32.510</del>		22.827	41.414	28.269	229.7	15:54:56.573
21	1:31.269		22.803	40.638	27.828	230.2	15:56:27.842
22	1:31.399		22.708	40.766	27.925	230.7	15:57:59.241
23	1:33.130		22.670	40.840	29.620	230.7	15:59:32.371
24	1:31.215		22.580	40.735	27.900	230.2	16:01:03.586
25	1:31.318		22.654	40.702	27.962	230.2	16:02:34.904
26	1:31.175		22.712	40.656	27.807	230.2	16:04:06.079
27	1:36.494	Ρ	22.732	40.773	32.989	229.7	16:05:42.573
28	2:44.183	Ρ	1:27.785	42.936	33.462	226.4	16:08:26.756
29	2:42.818	Ρ	1:27.731	41.362	33.725	226.8	16:11:09.574



















4.318 m. Best Sectors Results



		Sector - 1			Sector - 2			Sector - 3				ldeal Lap vs Be	st Lap		
<u>Clas</u>	<u>N°</u>	<u>Driver</u>	<u>Time</u>	<u>N°</u>	<u>Driver</u>	<u>Time</u>	<u>N°</u>	<u>Driver</u>	<u>Time</u>	<u>Clas</u>	<u>N°</u>	<u>Driver</u>	Ideal Lap	<u>Best Lap</u>	<u>Clas</u>
1	77	Faisal Al Zubair - Soucek	22.052	15	Hirsch - Schraml	39.732	77	Faisal Al Zubair - Soucek	27.040	1	77	Faisal Al Zubair - Soucek	1:28.829	1:29.099	1
2	72	Moss - Osborne	22.098	77	Faisal Al Zubair - Soucek	39.737	22	Balfe - Carroll	27.123	2	15	Hirsch - Schraml	1:29.179	1:29.255	2
3	15	Hirsch - Schraml	22.182	72	Moss - Osborne	39.953	777	Jedlinski - Basz	27.260	3	22	Balfe - Carroll	1:29.376	1:29.391	3
4	777	Jedlinski - Basz	22.212	22	Balfe - Carroll	39.970	15	Hirsch - Schraml	27.265	4	72	Moss - Osborne	1:29.403	1:29.699	5
5	69	De Haan - Eastwood	22.214	777	Jedlinski - Basz	40.040	63	Beretta - Schandorff	27.289	5	777	Jedlinski - Basz	1:29.512	1:29.639	4
6	22	Balfe - Carroll	22.283	63	Beretta - Schandorff	40.084	17	Tweraser - Seyffert	27.302	6	63	Beretta - Schandorff	1:29.667	1:29.875	6
7	63	Beretta - Schandorff	22.294	69	De Haan - Eastwood	40.115	72	Moss - Osborne	27.352	7	69	De Haan - Eastwood	1:29.732	1:29.970	7
8	11	Reno Moller - Paverud	22.321	5	Jedlinski - Korzeniowski	40.147	69	De Haan - Eastwood	27.403	8	5	Jedlinski - Korzeniowski	1:29.980	1:30.155	9
9	7	Iribe - Millroy	22.363	17	Tweraser - Seyffert	40.258	5	Jedlinski - Korzeniowski	27.409	9	17	Tweraser - Seyffert	1:30.045	1:30.063	8
10	47	Scholze - Bastian	22.414	47	Scholze - Bastian	40.281	47	Scholze - Bastian	27.441	10	11	Reno Moller - Paverud	1:30.103	1:30.530	11
11	5	Jedlinski - Korzeniowski	22.424	11	Reno Moller - Paverud	40.286	11	Reno Moller - Paverud	27.496	11	47	Scholze - Bastian	1:30.136	1:30.400	10
12	17	Tweraser - Seyffert	22.485	19	Moulin - Nemoto	40.336	7	Iribe - Millroy	27.584	12	7	Iribe - Millroy	1:30.366	1:30.651	13
13	19	Moulin - Nemoto	22.620	7	Iribe - Millroy	40.419	19	Moulin - Nemoto	27.627	13	19	Moulin - Nemoto	1:30.583	1:30.612	12





















								Best 1	-	Best 2	2	Best 3	<u>3</u>	Best 4	Ŀ	Best	<u>5</u>
CI <u>N°</u> Entrant/Team	Nat Driver 1	Nat	Driver 2	Nat	<u>Vehicle</u>	<u>Cat</u>	<u>CI</u>	Time	<u>Lap</u>	<u>Time</u>	<u>Lap</u>	<u>Time</u>	<u>Lap</u>	<u>Time</u>	<u>Lap</u>	<u>Time</u>	<u>Lap</u>
1 77 Lechner Racing	🗧 🧧 Al Faisal Al Zubair	OMN	Andy Soucek	i di la cial di la ciad di la cia	Porsche 911 GT3-R II 2019	PRO	1	1:29.099	17	1:29.106	13	1:29.120	4	1:29.221	21	1:29.492	16
2 15 Twin Busch by Equipe Vitesse	a Mario Hirsch	DEU	Dominik Schraml	DEU	Mercedes AMG GT3 - 2020	PROAM	1	1:29.255	8	1:29.552	11	1:29.580	7	1:30.697	4	1:31.015	3
3 22 Balfe Motorsport	🕈 Shaun Balfe	New New York	Adam Carroll		Audi R8 GT3 LMS 2019	PROAM	2	1:29.391	9	1:29.527	8	1:29.846	6	1:30.285	32	1:30.730	16
4 777 Olimp Racing	d Marcin Jedlinski	<u></u>	Karol Basz	Ŕ	Mercedes AMG GT3 - 2020	PROAM	3	1:29.639	10	1:29.979	8	1:30.110	13	1:30.242	15	1:30.746	9
5 72 Inception Racing	Nick Moss		Joe Osborne		McLaren 720 S GT3	PROAM	4	1:29.699	5	1:29.702	2	1:29.884	32	1:30.081	30	1:30.131	31
6 63 Vincenzo Sospiri Racing	Michele Beretta	¥.	Frederik Schandorff	DN NO	Lamborghini Huracan GT3 EVO	PRO	2	1:29.875	25	1:29.922	29	1:29.994	20	1:30.017	13	1:30.083	19
7 69 TF Sport	🕈 Sam De Haan	New New York	Charlie Eastwood	R	Aston Martin GT3 AMR MY2019	PRO	3	1:29.970	22	1:29.998	9	1:30.124	10	1:30.134	8	1:30.157	23
8 17 HP Racing International	Gerhard Tweraser	AUT	Jan Seyffert	DEN	Lamborghini Huracan GT3 EVO	PROAM	5	1:30.063	9	1:30.296	5	1:30.468	8	1:30.854	4	1:30.989	3
9 5 Olimp Racing	ੋਂ Stanislaw Jedlinski	d.	Krystian Korzeniowski	POL	Audi R8 GT3 LMS 2018	AM	1	1:30.155	32	1:30.193	31	1:30.577	30	1:30.619	33	1:30.883	22
10 47 AKM Motorsport	📥 🕈 Florian Scholze	DEU	Nico Bastian	DEU	Mercedes AMG GT3 - 2020	PROAM	6	1:30.400	8	1:30.460	4	1:30.624	3	1:30.793	20	1:30.852	21
11 11 Reno Racing	📕 🦉 Jens Reno Moller	DNK	Marcus Paverud	N N	Honda NSX GT3 Evo	PROAM	7	1:30.530	15	1:30.576	31	1:30.679	32	1:30.693	33	1:30.783	30
12 19 Vincenzo Sospiri Racing	≝ Baptiste Moulin	BEL	Yuki Nemoto	A	Lamborghini Huracan GT3 EVO	PRO	4	1:30.612	8	1:31.046	7	1:31.100	6	1:31.735	3	1:31.832	15
13 7 Inception Racing	Brendan Iribe	NSN	Ollie Millroy		McLaren 720 S GT3	PROAM	8	1:30.651	27	1:30.736	28	1:30.854	10	1:31.063	23	1:31.126	24





















									<u>Top 1</u>	<u>1</u>	<u>Top</u>	<u>2</u>	<u>Top :</u>	<u>3</u>	<u>Top</u>	<u>4</u>	Top	<u>5</u>	
CI Nº Entrant/Team	Nat Driver 1		<u>Nat</u>	Driver 2	Nat	Vehicle	Cat	<u>CI</u>	<u>Km/h</u>	<u>Lap</u>	<u>Km/h</u>	<u>Lap</u>	<u>Km/h</u>	<u>Lap</u>	<u>Km/h</u>	<u>Lap</u>	<u>Km/h</u>	<u>Lap</u>	Avg
1 11 Reno Racing	📕 🕈 Jens Rei	no Moller	ž	Marcus Paverud	NN NN	Honda NSX GT3 Evo	PROAM	1	235.2	34	234.7	30	234.7	31	234.2	4	234.2	7	234.6
2 5 Olimp Racing		v Jedlinski	Ŕ	Krystian Korzeniowski	s and the second	Audi R8 GT3 LMS 2018	AM	1	234.7	31	233.7	4	233.7	23	233.7	25	233.7	30	233.9
3 72 Inception Racing	<ul><li>Nick Mos</li><li>Sam De</li></ul>	s	Gen Cen	Joe Osborne		McLaren 720 S GT3	PROAM	2	234.7	31	234.7	33	234.2	5	234.2	32	233.7	4	234.3
4 69 TF Sport	Sam De	Haan		Charlie Eastwood	R.	Aston Martin GT3 AMR MY2019	PRO	1	234.2	5	234.2	24	233.7	2	233.7	6	233.7	9	233.9
5 777 Olimp Racing	🧧 Marcin J		Ъ	Karol Basz	POL	Mercedes AMG GT3 - 2020	PROAM	3	234.2	4	234.2	5	232.2	14	232.2	16	231.7	2	232.9
6 7 Inception Racing	Brendan	Iribe	Ra	Ollie Millroy	OBR	McLaren 720 S GT3	PROAM	4	233.7	32	233.2	28	233.2	29	232.7	31	232.2	15	233.0
7 77 Lechner Racing	🔚 🤄 Al Faisal	Al Zubair	OMN	Andy Soucek	ES	Porsche 911 GT3-R II 2019	PRO	2	233.7	3	233.7	5	233.7	18	233.7	21	233.2	4	233.6
8 22 Balfe Motorsport	Shaun B	alfe	N N N N N N N N N N N N N N N N N N N	Adam Carroll	OBK OF A	Audi R8 GT3 LMS 2019	PROAM	5	233.2	4	233.2	33	232.7	7	232.7	9	232.7	29	232.9
9 15 Twin Busch by Equipe Vitesse	📕 🖥 Mario Hi	rsch	DEU	Dominik Schraml	DEN	Mercedes AMG GT3 - 2020	PROAM	6	232.7	12	232.2	3	232.2	5	231.7	2	231.7	4	232.1
10 17 HP Racing International	Gerhard	Tweraser	AUT	Jan Seyffert	DEU	Lamborghini Huracan GT3 EVO	PROAM	7	232.2	30	231.2	5	231.2	10	231.2	11	231.2	29	231.4
11 47 AKM Motorsport	📥 🕈 Florian S	scholze	DEU	Nico Bastian	DEU	Mercedes AMG GT3 - 2020	PROAM	8	231.7	4	231.2	3	231.2	5	230.2	21	229.7	8	230.8
12 63 Vincenzo Sospiri Racing	≝ Michele	Beretta	ATI	Frederik Schandorff	DX N	Lamborghini Huracan GT3 EVO	PRO	3	231.2	30	230.7	8	230.7	21	230.7	29	230.2	4	230.7
13 19 Vincenzo Sospiri Racing	≝ Baptiste	Moulin	BEL	Yuki Nemoto	le rel	Lamborghini Huracan GT3 EVO	PRO	4	229.7	3	229.7	4	229.7	9	229.2	2	228.3	23	229.3



















Red Bull Ring International GT Open

Free Practice - 2



Time of Day Session Time Lap N° Entrant/Team Nat Driver 1 <u>Nat</u> Driver 2 Nat Vehicle Cat Time Km/h Nick Moss McLaren 720 S GT3 PROAM 1:29.702 2 15:15:08.697 3:08.697 72 Inception Racing Joe Osborne 173.2 15:19:38.328 7:38.328 Nick Moss Joe Osborne McLaren 720 S GT3 PROAM 1:29.699 173.2 5 72 Inception Racing 4 15:21:29.800 9:29.800 77 Lechner Racing Al Faisal Al Zubair Andy Soucek 6 Porsche 911 GT3-R II 2019 PRO 1:29.120 174.4 Porsche 911 GT3-R II 2019 13 15:39:21.779 27:21.779 77 Lechner Racing Al Faisal Al Zubair Andy Soucek 6 PRO 1:29.106 174.4 Al Faisal Al Zubair Andy Soucek . Porsche 911 GT3-R II 2019 PRO 17 15:47:42.712 35:42.712 77 Lechner Racing **1:29.099** 174.4



















<u>N°</u>	Entrant/Team	<u>Nat</u>	Driver 1	<u>Nat</u>	Driver 2	Nat	<u>Vehicle</u>	<u>Cat</u>	<u>Km/h</u>	Session
77	Lechner Racing	AUT	Al Faisal Al Zubair	NWO	Andy Soucek	Es	Porsche 911 GT3-R II 2019	PRO	237.8	Free Practice - 1
5	Olimp Racing	ğ	Stanislaw Jedlinski	ğ	Krystian Korzeniowski	ž.	Audi R8 GT3 LMS 2018	AM	237.3	Free Practice - 1
72	Inception Racing		Nick Moss	Set of the	Joe Osborne		McLaren 720 S GT3	PROAM	237.3	Free Practice - 1
22	Balfe Motorsport		Shaun Balfe		Adam Carroll		Audi R8 GT3 LMS 2019	PROAM	236.8	Free Practice - 1
11	Reno Racing	N N	Jens Reno Moller	X	Marcus Paverud		Honda NSX GT3 Evo	PROAM	236.8	Free Practice - 1
69	TF Sport	R GBR	Sam De Haan	No.	Charlie Eastwood	в	Aston Martin GT3 AMR MY2019	PRO	236.3	Free Practice - 1
7	Inception Racing		Brendan Iribe	NSN	Ollie Millroy		McLaren 720 S GT3	PROAM	235.2	Free Practice - 1
777	Olimp Racing	Do 10	Marcin Jedlinski	POL	Karol Basz	POL	Mercedes AMG GT3 - 2020	PROAM	235.2	Free Practice - 1
15	Twin Busch by Equipe Vitesse	DEU	Mario Hirsch	DEU	Dominik Schraml	DEC	Mercedes AMG GT3 - 2020	PROAM	234.7	Free Practice - 1
17	HP Racing International	DEU	Gerhard Tweraser	AUT	Jan Seyffert	Bel	Lamborghini Huracan GT3 EVO	PROAM	233.7	Free Practice - 1
47	AKM Motorsport	SMR 😜	Florian Scholze	DEU	Nico Bastian	DEU	Mercedes AMG GT3 - 2020	PROAM	233.2	Free Practice - 1
63	Vincenzo Sospiri Racing	ΠĀ	Michele Beretta	₹	Frederik Schandorff	- No	Lamborghini Huracan GT3 EVO	PRO	233.2	Free Practice - 1
19	Vincenzo Sospiri Racing	ΠĀ	Baptiste Moulin	BE	Yuki Nemoto	All	Lamborghini Huracan GT3 EVO	PRO	232.2	Free Practice - 1



















Red Bull Ring International GT Open Free Practice - 2 Pit Stop Analysis



	ull Ring	4.318 m.] ■ ■	Stop Analys	515					-				
5		Stanislaw Jed	linski		Audi R8 G	GT3 LMS 2018	4	7	Florian Scholz	e	I	Mercedes AM	G GT3 - 20
	AM	Krystian Korze	eniowski			Olimp Racing		PROAM	Nico Bastian			Ał	KM Motorsp
<u>N°</u>	In Day Time	In Time	Out Time	Pit Time	T. Pit Time	Handicap Penalty	<u>N°</u>	In Day Time	In Time	Out Time	Pit Time	T. Pit Time	Handicap Pe
1	15:41:56.233	15:41:56.233	15:45:39.609	3:43.376	3:43.376		1	15:25:08.763	15:25:08.763	15:29:38.788	4:30.025	4:30.025	
2	15:53:19.168	15:53:19.168	15:55:15.415	1:56.247	5:39.623		2	15:37:11.587	15:37:11.587	15:39:55.800	2:44.213	7:14.238	
3	16:03:03.098	16:03:03.098	16:04:38.257	1:35.159	7:14.782		3	15:44:31.103	15:44:31.103	15:45:22.282	51.179	8:05.417	
7		Brendan Iribe	·		McLar	en 720 S GT3	4	15:46:52.653	15:46:52.653	15:48:31.899	1:39.246	9:44.663	
'	PDOM						5	16:00:43.979	16:00:43.979	16:03:54.222	3:10.243	12:54.906	
	PROAM	Ollie Millroy				ception Racing	6	3	Michele Beret	ta	Laml	borghini Hura	can GT3 E
<u>N°</u>	In Day Time	In Time	Out Time	Pit Time		Handicap Penalty	0	PRO	Frederik Scha	ndorff		Vincenzo S	
_	15:23:58.271			51.825	51.825		N°	-			Pit Time	T. Pit Time	
	15:40:04.331			2:11.854	3:03.679			In Day Time	In Time	Out Time			nanoicap <u>re</u>
	15:51:22.030			3:47.367	6:51.046			15:21:56.962			5:47.312	5:47.312	
	16:01:12.674	16:01:12.674	16:03:03.136	1:50.462	8:41.508			15:33:52.851			3:31.677	9:18.989	
11		Jens Reno Mo	oller		Honda	NSX GT3 Evo		15:44:57.042			1:32.700	10:51.689	
	PROAM	Marcus Paver	ud			Reno Racing		15:57:02.843 16:07:03.974			2:27.996 1:30.340	13:19.685	
<u>N°</u>	In Day Time	In Time	Out Time	Pit Time	T. Pit Time	Handicap Penalty						14:50.025	
1	15:27:14.993	15:27:14.993	15:28:40.185	1:25.192	1:25.192		6	9	Sam De Haan		Aston	Martin GT3	AMR MY20
2	15:39:16.803	15:39:16.803	15:40:54.148	1:37.345	3:02.537			PRO	Charlie Eastw	ood			TF Sp
3	15:45:28.001	15:45:28.001	15:46:46.598	1:18.597	4:21.134		<u>N°</u>	In Day Time	In Time	Out Time	Pit Time	T. Pit Time	Handicap Pe
4	15:57:30.631	15:57:30.631	15:59:33.476	2:02.845	6:23.979		1	15:24:24.745	15:24:24.745	15:28:31.157	4:06.412	4:06.412	
15	5	Mario Hirsch		Ν	Aarcodos AM	IG GT3 - 2020	2	15:36:01.816	15:36:01.816	15:37:18.540	1:16.724	5:23.136	
	)	INIANO E INSCIT		IN IN	VIEICEUES AIV	19 913 - 2020	3	15:44:53.512	15:44:53.512	15:46:04.075	1:10.563	6:33.699	
	PROAM	Dominik Schra	aml	Twi	n Busch by E	Equipe Vitesse	4	15:52:08.416	15:52:08.416	15:53:20.094	1:11.678	7:45.377	
<u>N°</u>	In Day Time	In Time	Out Time	Pit Time	T. Pit Time	Handicap Penalty	5	15:59:19.267	15:59:19.267	16:05:29.702	6:10.435	13:55.812	
_	15:20:59.292			57.490	57.490		7	2	Nick Moss			McLar	en 720 S G
2	15:27:53.909	15:27:53.909	15:28:38.345	44.436	1:41.926								
	15:33:05.343			6:46.692	8:28.618			PROAM	Joe Osborne				eption Rac
	15:52:18.323			1:56.564	10:25.182		<u>N°</u>	In Day Time	In Time	Out Time	Pit Time	T. Pit Time	Handicap Pe
5	16:03:26.258	16:03:26.258	16:06:01.645	2:35.387	13:00.569			15:21:07.113			1:34.527	1:34.527	
17	7	Gerhard Twer	aser	Lamb	oorghini Hura	can GT3 EVO		15:25:39.667			1:08.419	2:42.946	
	PROAM	Jan Seyffert			HP Racin	g International		15:42:02.490			2:06.715	4:49.661	
N°	In Day Time	In Time	Out Time	Pit Time		Handicap Penalty		15:53:17.938			1:36.065	6:25.726	
	15:21:50.817			2:46.914	2:46.914			16:00:57.751			1:08.260	7:33.986	
	15:32:10.260			2:58.678	5:45.592			16:09:34.335			1:08.126	8:42.112	
	15:45:51.535			2:12.709	7:58.301		7	7	Al Faisal Al Zu	ubair	I	Porsche 911	GT3-R II 20
	15:58:47.304			2:01.659	9:59.960			PRO	Andy Soucek			Le	chner Rac
	16:08:29.096			22.033	10:21.993		<u>N°</u>	In Day Time	In Time	Out Time	Pit Time	T. Pit Time	Handicap Pe
10	<u>ר</u>	Pontista Mouli		Lomb	orabini Uura	can GT3 EVO	1	15:23:00.988	15:23:00.988	15:24:41.549	1:40.561	1:40.561	
19	1	Baptiste Mouli		Lann		can GTS EVO	2	15:32:18.040	15:32:18.040	15:34:49.327	2:31.287	4:11.848	
	PRO	Yuki Nemoto			Vincenzo	Sospiri Racing	3	15:40:52.464	15:40:52.464	15:42:58.138	2:05.674	6:17.522	
<u>N°</u>	In Day Time	In Time	Out Time	Pit Time	T. Pit Time	Handicap Penalty	4	15:49:18.805	15:49:18.805	15:52:12.265	2:53.460	9:10.982	
1	15:19:10.098	15:19:10.098	15:24:09.318	4:59.220	4:59.220		5	15:58:12.606	15:58:12.606	16:00:00.139	1:47.533	10:58.515	
~				4 54 047	6:50.537		7	77	Marcin Jedlins	ski		Mercedes AM	G GT3 - 20
2	15:31:42.555	15:31:42.555	15:33:33.872	1:51.317	0.00.007								0010 20
	15:31:42.555 15:44:29.424			1:51.317 2:02.671	8:53.208		1						
3		15:44:29.424	15:46:32.095				_	PROAM	Karol Basz				Olimp Rac
3 4	15:44:29.424 15:54:06.671	15:44:29.424	15:46:32.095	2:02.671	8:53.208 10:04.523	GT3 LMS 2019	<u>№</u>	PROAM		Out Time	<u>Pit Time</u>	<u>T. Pit Time</u>	•
3	15:44:29.424 15:54:06.671 2	15:44:29.424 15:54:06.671 Shaun Balfe	15:46:32.095	2:02.671	8:53.208 10:04.523 Audi R8 G		<u>№</u> 1	PROAM In Day Time 15:22:19.181	Karol Basz In Time 15:22:19.181	<u>Out Time</u> 15:26:03.581	<u>Pit Time</u> 3:44.400	3:44.400	•
3 4 22	15:44:29.424 15:54:06.671 2 PROAM	15:44:29.424 15:54:06.671 Shaun Balfe Adam Carroll	15:46:32.095 15:55:17.986	2:02.671 1:11.315	8:53.208 10:04.523 Audi R8 C Ba	alfe Motorsport	<u>№</u> 1 2	PROAM In Day Time 15:22:19.181 15:33:33.792	Karol Basz In Time 15:22:19.181 15:33:33.792	<u>Out Time</u> 15:26:03.581 15:36:58.340	Pit Time 3:44.400 3:24.548	3:44.400 7:08.948	•
3 4 22	15:44:29.424 15:54:06.671 2 PROAM In Day Time	15:44:29.424 15:54:06.671 Shaun Balfe Adam Carroll In Time	15:46:32.095 15:55:17.986 Out Time	2:02.671 1:11.315 <u>Pit Time</u>	8:53.208 10:04.523 Audi R8 0 Ba T. Pit Time		<u>№</u> 1 2 3	PROAM In Day Time 15:22:19.181 15:33:33.792 15:44:32.164	Karol Basz In Time 15:22:19.181 15:33:33.792 15:44:32.164	<u>Out Time</u> 15:26:03.581 15:36:58.340 15:45:48.716	Pit Time 3:44.400 3:24.548 1:16.552	3:44.400 7:08.948 8:25.500	•
3 4 22 <u>№</u> 1	15:44:29.424 15:54:06.671 2 PROAM In Day Time 15:19:42.831	15:44:29.424 15:54:06.671 Shaun Balfe Adam Carroll <u>In Time</u> 15:19:42.831	15:46:32.095 15:55:17.986 <u>Out Time</u> 15:20:30.960	2:02.671 1:11.315 Pit Time 48.129	8:53.208 10:04.523 Audi R8 C Ba T. Pit Time 48.129	alfe Motorsport	<u>№</u> 1 2 3	PROAM In Day Time 15:22:19.181 15:33:33.792 15:44:32.164 15:47:18.162	Karol Basz In Time 15:22:19.181 15:33:33.792 15:44:32.164 15:47:18.162	Out Time   15:26:03.581   15:36:58.340   15:45:48.716   15:48:29.582	Pit Time   3:44.400   3:24.548   1:16.552   1:11.420	3:44.400 7:08.948 8:25.500 9:36.920	•
3 4 22 № 1 2	15:44:29.424 15:54:06.671 2 PROAM In Day Time 15:19:42.831 15:29:27.989	15:44:29.424 15:54:06.671 Shaun Balfe Adam Carroll In Time 15:19:42.831 15:29:27.989	15:46:32.095 15:55:17.986 <b>Out Time</b> 15:20:30.960 15:31:23.143	2:02.671 1:11.315 Pit Time 48.129 1:55.154	8:53.208 10:04.523 Audi R8 C Ba <u>T. Pit Time</u> 48.129 2:43.283	alfe Motorsport	<u>№</u> 1 2 3 4 5	PROAM In Day Time 15:22:19.181 15:33:33.792 15:44:32.164 15:47:18.162 15:49:58.716	Karol Basz In Time 15:22:19.181 15:33:33.792 15:44:32.164 15:47:18.162 15:49:58.716	Out Time   15:26:03.581   15:36:58.340   15:45:48.716   15:48:29.582   15:51:52.455	Pit Time   3:44.400   3:24.548   1:16.552   1:11.420   1:53.739	3:44.400 7:08.948 8:25.500 9:36.920 11:30.659	•
3 4 22 N° 1 2 3	15:44:29.424 15:54:06.671 2 PROAM In Day Time 15:19:42.831	15:44:29.424 15:54:06.671 Shaun Balfe Adam Carroll In Time 15:19:42.831 15:29:27.989 15:46:50.195	15:46:32.095 15:55:17.986 0ut Time 15:20:30.960 15:31:23.143 15:52:10.533	2:02.671 1:11.315 Pit Time 48.129	8:53.208 10:04.523 Audi R8 C Ba T. Pit Time 48.129	alfe Motorsport	<u>№</u> 1 2 3 4 5 6	PROAM In Day Time 15:22:19.181 15:33:33.792 15:44:32.164 15:47:18.162	Karol Basz In Time 15:22:19.181 15:33:33.792 15:44:32.164 15:47:18.162 15:49:58.716 16:05:37.927	Out Time   15:26:03.581   15:36:58.340   15:45:48.716   15:45:24.576   15:51:52.455   16:06:49.2026	Pit Time   3:44.400   3:24.548   1:16.552   1:11.420	3:44.400 7:08.948 8:25.500 9:36.920	•













A

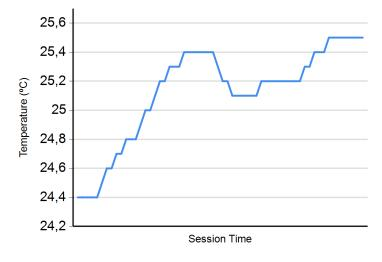


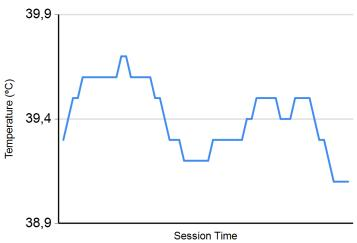


Red Bull Ring International GT Open Free Practice - 2 Weather Report



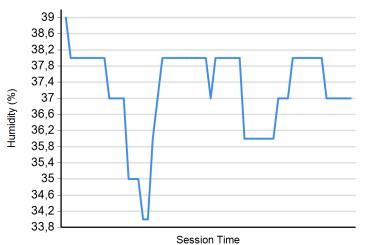
**Air Temperature** 



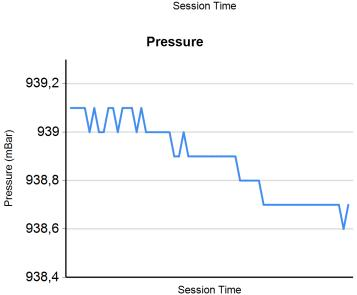


**Track Temperature** 

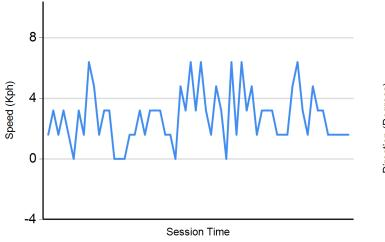




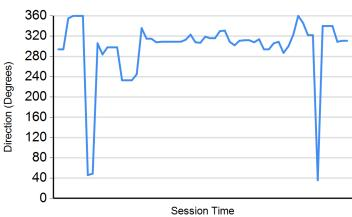
Wind Speed



# Wind direction



North = 0°/360° Est = 90° South = 180° West= 270°



















a.318 m. Combined Results



<u>Cls</u> N	<u>Entrant/Team</u>	<u>Nat</u>	Driver 1	<u>Nat</u>	Driver 2	<u>Nat</u>	<u>Vehicle</u>	Cat	<u>Cls</u>	<u>Laps</u>	<u>FP1</u>		<u>FP2</u>		Best	<u>Gap</u>	Interval	<u>Km/h</u>
1 7	7 Lechner Racing		Al Faisal Al Zubair	NWO	Andy Soucek	ES	Porsche 911 GT3-R II 2019	PRO	1	53	1:29.526	20	1:29.099	17	1:29.099			174.4
2 6	F Sport		Sam De Haan	HE A	Charlie Eastwood	la la	Aston Martin GT3 AMR MY2019	PRO	2	51	1:29.149	4	1:29.970	22	1:29.149	0.050	0.050	174.3
3 1	5 Twin Busch by Equipe Vitesse	ġ	Mario Hirsch	DEU	Dominik Schraml	DEU	Mercedes AMG GT3 - 2020	PROAM	1	59	1:30.011	7	1:29.255	8	1:29.255	0.156	0.106	174.1
4 2	2 Balfe Motorsport	NENE NENE	Shaun Balfe		Adam Carroll		Audi R8 GT3 LMS 2019	PROAM	2	62	1:30.451	7	1:29.391	9	1:29.391	0.292	0.136	173.8
5 <b>7</b> 2	2 Inception Racing		Nick Moss		Joe Osborne		McLaren 720 S GT3	PROAM	3	67	1:29.535	11	1:29.699	5	1:29.535	0.436	0.144	173.6
6 77	7 Olimp Racing	-	Marcin Jedlinski	2	Karol Basz	2	Mercedes AMG GT3 - 2020	PROAM	4	59	1:30.047	6	1:29.639	10	1:29.639	0.540	0.104	173.4
7 63		ŝ	Michele Beretta	¥1	Frederik Schandorff	BK	Lamborghini Huracan GT3 EVO	PRO	3	57	1:29.980	20	1:29.875	25	1:29.875	0.776	0.236	172.9
8 7	Inception Racing		Brendan Iribe	nsa	Ollie Millroy		McLaren 720 S GT3	PROAM	5	65	1:30.043	15	1:30.651	27	1:30.043	0.944	0.168	172.6
9 1	7 HP Racing International	į	Gerhard Tweraser	AUT	Jan Seyffert	DEC	Lamborghini Huracan GT3 EVO	PROAM	6	68	1:30.100	32	1:30.063	9	1:30.063	0.964	0.020	172.5
10 <b>1</b> 9	Vincenzo Sospiri Racing	i i	Baptiste Moulin	<b>H</b>	Yuki Nemoto	Ndf	Lamborghini Huracan GT3 EVO	PRO	4	54	1:30.078	19	1:30.612	8	1:30.078	0.979	0.015	172.5
11 <b>1</b>	Reno Racing		Jens Reno Moller	DNK	Marcus Paverud	NOR	Honda NSX GT3 Evo	PROAM	7	70	1:30.111	35	1:30.530	15	1:30.111	1.012	0.033	172.5
12 5	Olimp Racing	2	Stanislaw Jedlinski	POL	Krystian Korzeniowski	Pol	Audi R8 GT3 LMS 2018	AM	1	62	1:30.692	11	1:30.155	32	1:30.155	1.056	0.044	172.4
13 <b>4</b>	7 AKM Motorsport	<b>\$</b>	Florian Scholze	DEU	Nico Bastian	BEC	Mercedes AMG GT3 - 2020	PROAM	8	54	1:30.319	12	1:30.400	8	1:30.319	1.220	0.164	172.1

#### \* PENALTIES

CAR 11 TIME 1:34.485 DELETED TRACK LIMITS AT T 1	
CAR 63 TIME 1:32.251 DELETED TRACK LIMITS AT T 9	
CAR 19 TIME 1:31.728 DELETED TRACK LIMITS AT T 9	
CAR 47 TIME 1:31.320 DELETED TRACK LIMITS AT T 1	
CAR 72 TIME 1:30.804 DELETED TRACK LIMITS AT T 1	
CAR 19 TIME 1:31.919 DELETED TRACK LIMITS AT T 9	
CAR 72 TIME 1:30.065 DELETED TRACK LIMITS AT T 1	
CAR 63 TIME 1:32.845 DELETED TRACK LIMITS AT T 9	
CAR 15 TIME 1:30.000 DELETED TRACK LIMITS AT T 9	
CAR 63 TIME 1:30.352 DELETED TRACK LIMITS AT T 9	
CAR 19 TIME 1:31.124 DELETED TRACK LIMITS AT T 9	
CAR 22 TIME 1:30.160 DELETED TRACK LIMITS AT T 9	
CAR 777 TIME 1:29.875 DELETED TRACK LIMITS AT T 9	
CAR 7 TIME 1:30.688 DELETED TRACK LIMITS AT T 9	
CAR 5 TIME 1:32.042 DELETED TRACK LIMITS AT T 9	
CAR 7 TIME 1:30.187 DELETED TRACK LIMITS AT T 9	
CAR 72 TIME 1:29.722 DELETED TRACK LIMITS AT T 9	
CAR 72 TIME 1:33.426 DELETED TRACK LIMITS AT T 1	
CAR 7 TIME 1:30.257 DELETED TRACK LIMITS AT T 9	





GTOL2EK

Red Bull Ring 4.318 m. COMDITIEU RESULTS	
CAR 17 TIME 1:30.998 DELETED TRACK LIMITS AT T 9	
CAR 19 TIME 1:32.595 DELETED TRACK LIMITS AT T 9	
CAR 22 TIME 1:31.880 DELETED TRACK LIMITS AT T 9	
CAR 7 TIME 1:29.937 DELETED TRACK LIMITS AT T 9	
CAR 72 TIME 1:31.954 DELETED TRACK LIMITS AT T 9	
CAR 5 TIME 1:57.486 DELETED TRACK LIMITS AT T 1	
CAR 11 TIME 1:38.605 DELETED TRACK LIMITS AT T 1	
CAR 63 TIME 1:30.098 DELETED TRACK LIMITS AT T 9	
CAR 19 TIME 1:30.319 DELETED TRACK LIMITS AT T 9	
CAR 77 TIME 1:29.602 DELETED TRACK LIMITS AT T 9	
CAR 19 TIME 2:46.108 DELETED TRACK LIMITS AT T 9	
CAR 77 TIME 1:29.559 DELETED TRACK LIMITS AT T 9	
CAR 19 TIME 1:32.959 DELETED TRACK LIMITS AT T 9	
CAR 11 TIME 1:30.861 DELETED TRACK LIMITS AT T 9	
CAR 72 TIME 1:31.059 DELETED TRACK LIMITS AT T 9	
CAR 5 TIME 1:38.999 DELETED TRACK LIMITS AT T 9	
CAR 15 TIME 1:30.899 DELETED TRACK LIMITS AT T 9	
CAR 11 TIME 1:30.274 DELETED TRACK LIMITS AT T 9	_
CAR 22 TIME 1:31.809 DELETED TRACK LIMITS AT T 9	
CAR 11 TIME 1:31.379 DELETED TRACK LIMITS AT T 1	_
CAR 77 TIME 1:29.707 DELETED TRACK LIMITS AT T 9	
CAR 63 TIME 1:30.049 DELETED TRACK LIMITS AT T 9	_
CAR 19 TIME 1:31.732 DELETED TRACK LIMITS AT T 9	
CAR 11 TIME 1:30.618 DELETED TRACK LIMITS AT T 9	_
CAR 5 TIME 1:41.282 DELETED TRACK LIMITS AT T 9	
CAR 47 TIME 1:31.854 DELETED TRACK LIMITS AT T 1	
CAR 5 TIME 1:39.179 DELETED TRACK LIMITS AT T 9	
CAR 7 TIME 1:31.184 DELETED TRACK LIMITS AT T 9	
CAR 19 TIME 1:31.053 DELETED TRACK LIMITS AT T 9	
CAR 63 TIME 1:31.041 DELETED TRACK LIMITS AT T 1	
CAR 22 TIME 1:31.124 DELETED TRACK LIMITS AT T 1	
CAR 5 TIME 1:38.071 DELETED TRACK LIMITS AT T 9	
CAR 72 TIME 1:29.772 DELETED TRACK LIMITS AT T 9	
CAR 69 TIME 1:30.726 DELETED TRACK LIMITS AT T 9	
CAR 77 TIME 1:30.925 DELETED TRACK LIMITS AT T 9	







CAR 11 TIME 1:32.157 DELETED TRACK LIMITS AT T 1
CAR 11 TIME 1:30.521 DELETED TRACK LIMITS AT T 9
CAR 22 TIME 1:29.541 DELETED TRACK LIMITS AT T 9
CAR 11 TIME 1:36.053 DELETED TRACK LIMITS AT T 1
CAR 7 TIME 1:31.266 DELETED TRACK LIMITS AT T 9
CAR 17 TIME 1:30.570 DELETED TRACK LIMITS AT T 9
CAR 77 TIME 1:29.471 DELETED TRACK LIMITS AT T 9
CAR 63 TIME 1:30.466 DELETED TRACK LIMITS AT T 9
CAR 7 TIME 1:30.759 DELETED TRACK LIMITS AT T 9
CAR 47 TIME 1:30.447 DELETED TRACK LIMITS AT T 9
CAR 11 TIME 1:30.804 DELETED TRACK LIMITS AT T 9
CAR 47 TIME 1:30.455 DELETED TRACK LIMITS AT T 1
CAR 19 TIME 1:32.496 DELETED TRACK LIMITS AT T 9
CAR 7 TIME 1:31.346 DELETED TRACK LIMITS AT T 1
CAR 5 TIME 1:36.011 DELETED TRACK LIMITS AT T 1
CAR 72 TIME 1:31.068 DELETED TRACK LIMITS AT T 9
CAR 17 TIME 1:32.172 DELETED TRACK LIMITS AT T 9
CAR 63 AND 11 UNDER INVESTIGATION
CAR 63 TIME 1:30.215 DELETED TRACK LIMITS AT T 9
CAR 7 TIME 1:31.179 DELETED TRACK LIMITS AT T 9
CAR 72 TIME 3:33.575 DELETED TRACK LIMITS AT T 9
CAR 7 TIME 1:31.048 DELETED TRACK LIMITS AT T 9
CAR 11 TIME 2:44.968 DELETED TRACK LIMITS AT T 9
CAR 7 TIME 1:31.001 DELETED TRACK LIMITS AT T 9
CAR 19 TIME 1:31.563 DELETED TRACK LIMITS AT T 9
CAR 7 TIME 1:30.981 DELETED TRACK LIMITS AT T 9
CAR 72 TIME 1:31.180 DELETED TRACK LIMITS AT T 9
CAR 19 TIME 1:30.982 DELETED TRACK LIMITS AT T 9
CAR 19 TIME 1:30.877 DELETED TRACK LIMITS AT T 9
CAR 777 TIME 1:32.510 DELETED TRACK LIMITS AT T 1
CAR 47 TIME 1:30.954 DELETED TRACK LIMITS AT T 9
CAR 19 TIME 2:38.457 DELETED TRACK LIMITS AT T 9
CAR 17 TIME 3:29.522 DELETED TRACK LIMITS AT T 9
CAR 63 TIME 1:30.324 DELETED TRACK LIMITS AT T 9
CAR 47 TIME 4:36.040 DELETED TRACK LIMITS AT T 9





CTOPER

Red Bull Ring	
CAR 17 TIME 1:3	958 DELETED TRACK LIMITS AT T 9
CAR 47 TIME 1:3	626 DELETED TRACK LIMITS AT T 9
CAR 7 TIME 1:30	61 DELETED TRACK LIMITS AT T 9
CAR 7 TIME 1:30.	74 DELETED TRACK LIMITS AT T 9
CAR 63 TIME 1:30	367 DELETED TRACK LIMITS AT T 9
CAR 7 TIME 1:30.	72 DELETED TRACK LIMITS AT T 9
CAR 11 TIME 1:32	.157 DELETED TRACK LIMITS AT T 1
CAR 77 TIME 1:30	925 DELETED TRACK LIMITS AT T 9
CAR 69 TIME 1:30	.726 DELETED TRACK LIMITS AT T 9
CAR 72 TIME 1:29	.772 DELETED TRACK LIMITS AT T 9
CAR 5 TIME 1:38.	071 DELETED TRACK LIMITS AT T 9
CAR 22 TIME 1:3	.124 DELETED TRACK LIMITS AT T 1
CAR 63 TIME 1:3	.041 DELETED TRACK LIMITS AT T 1
CAR 19 TIME 1:3	.053 DELETED TRACK LIMITS AT T 9
CAR 11 TIME 1:30	521 DELETED TRACK LIMITS AT T 9
CAR 63 AND 11 L	NDER INVESTIGATION
CAR 17 TIME 1:32	172 DELETED TRACK LIMITS AT T 9
CAR 72 TIME 1:3	.068 DELETED TRACK LIMITS AT T 9
CAR 5 TIME 1:36.	11 DELETED TRACK LIMITS AT T 1
-	46 DELETED TRACK LIMITS AT T 1
CAR 19 TIME 1:32	496 DELETED TRACK LIMITS AT T 9
	455 DELETED TRACK LIMITS AT T 1
	804 DELETED TRACK LIMITS AT T 9
	447 DELETED TRACK LIMITS AT T 9
	759 DELETED TRACK LIMITS AT T 9
	466 DELETED TRACK LIMITS AT T 9
	471 DELETED TRACK LIMITS AT T 9
-	570 DELETED TRACK LIMITS AT T 9
-	266 DELETED TRACK LIMITS AT T 9
	053 DELETED TRACK LIMITS AT T 1
-	541 DELETED TRACK LIMITS AT T 9
	215 DELETED TRACK LIMITS AT T 9
	575 DELETED TRACK LIMITS AT T 9
-	79 DELETED TRACK LIMITS AT T 9
CAR 72 TIME 1:3	180 DELETED TRACK LIMITS AT T 9





CTOL2EK

CAR 7 TIME 1:30.981 DELETED TRACK LIMITS AT T 9
CAR 19 TIME 1:31.563 DELETED TRACK LIMITS AT T 9
CAR 7 TIME 1:31.001 DELETED TRACK LIMITS AT T 9
CAR 11 TIME 2:44.968 DELETED TRACK LIMITS AT T 9
CAR 7 TIME 1:31.048 DELETED TRACK LIMITS AT T 9
CAR 7 TIME 1:30.572 DELETED TRACK LIMITS AT T 9
CAR 63 TIME 1:30.367 DELETED TRACK LIMITS AT T 9
CAR 7 TIME 1:30.574 DELETED TRACK LIMITS AT T 9
CAR 7 TIME 1:30.561 DELETED TRACK LIMITS AT T 9
CAR 47 TIME 1:31.626 DELETED TRACK LIMITS AT T 9
CAR 17 TIME 1:31.958 DELETED TRACK LIMITS AT T 9
CAR 47 TIME 4:36.040 DELETED TRACK LIMITS AT T 9
CAR 63 TIME 1:30.324 DELETED TRACK LIMITS AT T 9
CAR 17 TIME 3:29.522 DELETED TRACK LIMITS AT T 9
CAR 19 TIME 2:38.457 DELETED TRACK LIMITS AT T 9
CAR 47 TIME 1:30.954 DELETED TRACK LIMITS AT T 9
CAR 777 TIME 1:32.510 DELETED TRACK LIMITS AT T 1
CAR 19 TIME 1:30.877 DELETED TRACK LIMITS AT T 9
CAR 19 TIME 1:30.982 DELETED TRACK LIMITS AT T 9

